

Our Quality Certification



















Dear Dealer,

We are pleased to put this comprehensive leaflet of pumps in your hand.

As you know we are a part of 30 years old "FAIRDEAL" group Ahmedabad, India and are serving industry since last 25 years.

In this book we have given you details of the products in which we deal regularly. Most of the products are manufactured by us, some by our associates while some are imported from other countries.

Our main aim is to provide you quality product at right time and at right price.

Our team of are always at your service.

Hope to establish very long & healthy relationship with you.

GST No.: 24ALLPS4821R1ZD

D & B No.: 65-043-2938

NSIC: NSIC/GP/AHM/2017/0031380

Yours faithfully,

Gaurang Shah

CONTACT

info@sspumpsindia.com

+91 8140179903

Sales

sales@sspumpsindia.com

+91 9016119929

Exports Inquiry

exports@sspumpsindia.com

+91-079 -25431453

Order status

dispatch@sspumpsindia.com

+91 7878245940

+91 9227442221

Marketing

mkt@sspumpsindia.com

+91 9016119929

Account

accounts@sspumpindia.com

+91 7878245940

+91 9227442221

079-25841112

Complaints & Documents

malharpumpdocuments@gmail.com stores@sspumpindia.com

+91 7878245940

Admin Work

admin@sspumpsindia.com

+91 9227442223

Emergency Assistance

malharpump@gmail.com

+91 9825065939





www.malharpumps.com

INDEX

SR	DESCRIPTION	PAGE
NO		NO.
1	"CF" SERIES STAINLESS STEEL CENTRIFUGAL PUMP	1&2
2	"CFS" SERIES STAINLESS STEEL CENTRIFUGAL PUMPS	3&4
3	"MP" SERIES SELF-PRIMING CUM CENTRIFUGAL PUMPS	5 & 6
4	"NSP" & "MSEJ" SERIES SELF-PRIMING CENTRIFUGAL	7 & 8
5	"SEG" SERIES EXTERNAL GEAR PUMPS	9 & 10
6	"SIG" SERIES INTERNAL LOBE GEAR PUMPS	11
7	"FIG" SERIES FUEL INJECTION GEAR PUMP	12
8	"SP" SERIES SELF-PRIMING PUMPS	13
9	"PP" SERIES HORIZONTAL POLYPROPYLENE PUMP	14
10	"MHPP" SERIES HORIZONTAL POLYPROPYLENE PUMPS	15 & 16
11	"HO" SERIES HORIZONTAL OPENWELL SUBMERSIBLE PUMPS	17 & 18
12	"MMP" SERIES CENTRIFUGAL MONOBLOCK/BARE PUMP	19 & 20
13	DIFFERENT TYPES OF BACK PULL OUT PUMPS AND CHEMICAL PROCESS PUMPS	21
14	THERMIC FLUID PUMP, HORIZONTAL SPLIT CASING PUMP & INLINE CENTRIFUGAL PUMPS	22
15	RUBBER LINED PUMPS , PTFE LINED & CERAMIC COATED PUMPS	23
16	FLAME PROOF PUMP, HORIZONTAL HIGH PRESSURE MULTISTAGE CENTRIFUGAL PUMPS & FIRE FIGHTING PUMPS	24
17	HIGH PRESSURE PLUNGER PUMP, DOSING-METERING PUMP AND DOSING SYSTEMS	25
18	PISTON PUMPS	26
19	"SHP" SERIES SELF PRIMING MULTISTAGE PUMP	27 & 28
20	LPG PUMP	29 & 30
21	ROTARY VANE TYPE PUMP	30
22	SCREW PUMPS	31
23	LOBE PUMP	32
24	SEWAGE & DEWATERING SUBMERSIBLE PUMP	33
25	VERTICAL SUMP PUMP	34

SR NO	DESCRIPTION	PAGE NO.
26	"MPMD" SERIES SEALLESS MAGNETIC DRIVE CHEMICAL PROCESS PUMP IN PP & PVDF CONSTRUCTION	35
27	"MVGP" SERIES VERTICAL GLANDLESS PUMPS	36
28	VACUUM PUMPS	37
29	"VILM" SERIES VERTICAL INLINE CENTRIFUGAL PUMPS (MULTISTAGE PUMP)	38
30	FLEXIBLE SHAFT DRIVEN PUMP & AXIAL FLOW PUMP	39
31	VERTICAL TURBINE PUMP, FLOATING PUMP, HORIZONTAL MIX FLOW PUMP	40
32	VERTICAL BOREWELL SUBMERSIBLE PUMPS, AGRICULTURAL CENTRIFUGAL PUMP & DOMESTIC SELF-PRIMING PUMPS	41
33	"PPH" SERIES HORIZONTAL CENTRIFUGAL MULTISTAGE MONOBLOCK PUMPS, PRESSURE SYSTEMS & "MVSS" SERIES SUBMERSIBLE PUMPS.	42
34	"SPCF" SERIES SELF-PRIMING CENTRIFUGAL PUMPS & "MSP" SERIES SELF-PRIMING CUM CENTRIFUGAL TYPE MUD PUMP	43
35	HYDRAULIC TEST PUMPS	44
36	FUEL TRANSFER PRODUCTS	45 & 46
37	BARREL PUMPS	47 & 48
38	HAND PUMPS (INDUSTRIAL & DOMESTIC)	49 & 50
39	DC PUMP/SOLAR PUMP	51 & 52
40	SPECIAL PRODUCTS / "SCF" SERIES STAINLESS STEEL CENTRIFUGAL CASTING PUMP	53
41	ULTRASONIC FLOW METER & PRESSURE DIFFERENTIAL METER	54
42	ELECTROMAGNETIC FLOW METER MAGFLOW (FULL BORE TYPE)	55
43	GAS TURBINE FLOW METER, MASS FLOW METER, VORTEX FLOW METER	56
44	"TEP" WATER METER	57
45	"AODD" SERIES AIR OPERATED DOUBLE DIAPHRAGM PUMP	58
46	COOLANT PUMPS	59 & 60
47	SPECIAL CUSTOM-BUILT PUMPS & ACCESSORIES AVAILABLE WITH PUMP	61
49	TECHNICAL DATA	62
50	STD INSTALLATION / TROUBLE SHOOTING	63



www.malharpumps.com

"CF" SERIES

APPLICATION

STAINLESS STEEL CENTRIFUGAL PUMP

- Milk, Cream, Butter Milk, Condensed Milk
- Fruit juice, Beer, Wine, Sugar Syrup
- Vitamin Solutions, Sugar & Confectionery.
- RO Water, DM Water, Pure Water. Water for Injection (WFI)
- Vegetable Oil, Mineral Oil, Lub Oil etc.
- Pharmaceutical Formulations, Syrup etc.
- Alkaline Solution / Alcoholic Drinks.
- Acids, Fine Chemicals
- Bottling Plants, Soft Drinks & Distillery
- Food Processing / Liquid Food Stuffs
- Colour dyes and Pigments / Paints
- Descaling Applications, Paper & Cement Industries
- Water Treatment Plants
- Detergent, Soaps, Paste & Shampoo
- Textile Sizing, Dyeing & Finishing Systems
- Natural Cellulose Fiber / Synthetic Fiber System
- Hot & Cold Water Pumping.

FEATURES

- As all pumps are made from rolled stainless steel, mechanical properties are far superior than cast material.
- Pore free, non-pitting and non-adhering smoother surface, so lesser friction losses, and lesser service corrosion.
- Super finished surface also ensures no ingress or emission of germs or impurities during pumping or idling which is a basic requirement of sterile / hygienic application.
- Pump can handle liquids having viscosities up to 1500 centipoises.
- Pumps are highly energy efficient and requires lesser NPSH to function without cavitation.
- The pumps can work under a vacuum of 720 mm of Hg, suitable for vacuum evaporators.
- Pumps are available with cosed/semi open impellers.
- The best elastomers are used in the pumps to provide optimum resistance for high temperatures and chemicals.
- Minimum working / rotating parts.
- Safe and quiet operation levels.
- Gentle product handling with lower maintenance and downtime cost.
- Dynamic combinations of seal faces as per customer's requirement (single seal / double seal, seal external cooling).
- Suitable for standard motor or flange type or foot cum flange type motor or engine
- Monoblock or bare pumps or with trolley.
- Also with flame proof motors.
- Various types of connection like tri'clove joints SMS, flanges or threaded nipple/coupling.
- Pumps with adjustable legs, available on request.
- Special bearing for hot water application available on request.





RANGE

Size : 12 MM TO 100 MMHead : 03 Meters to 76 Meters

• Capacity: Up to 1890 Lpm

MATERIAL OF CONSTRUCTION

- SS 304/ SS 316/ SS 304 L / SS 316 L
- Seal silicon carbide Or as per customer's requirement.







www.malharpumps.com

"CF" SERIES

WATER RATING CHART

_							KA									
MODEL	HP	SIZE					(HEAD I	N METEI	RS) DISC	HARGE I	N LPM A	Г 2900 RI	PM			
			4	6	8	10	12	14	16	18	20	22	24	26	28	30
CF-1	0.25	12 X 12	25	26	17	14	-	-	-	-	-	-	-	-	-	-
CF-2	0.5	25 X 25	-	•	112	108	80	70	-	-	-	-	-	-	-	-
CF-2A	0.5	40 X 40	-	-	210	175	60	-	-	-	-	-	-	-	-	-
CF-3	1	25 X 25	-	-	-	-	140	130	122	100	95	80	70	30	-	-
CF-3A	1	40 X 40	-	-	270	250	230	200	100	-	-	-	-	-	-	-
CF-3B	1	50 X 50	-	-	370	350	300	200	-	-	-	-	-	-	-	-
CF-4A	1.5	40 X 40	-	-	-	-	-	-	-	-	160	150	130	90 at	25 mtr	-
CF-4B	1.5	50 X 40	-	•	-	-	280	250	220	180	150	80	-	-	-	-
CF-5A	2	50 X 40	-	•	-	-	-	-	-	-	230	200	186	130	-	-
CF-5B	2	50 X 50	-	-	-	-	325	290	245	180	120	-	-	-	-	-
CF-5C	2	80 X 80	-	•	550	500	470	350	-	-	-	-	-	-	-	-
MODEL	HP	SIZE					(HEAD I	N METEI	RS)DISC	HARGE I	N LPM A	Г 2900 RI	PM			
			6	8	12	16	20	24	28	32	36	40	45	48	54	56
CF-6A	3	50 X 40	-	-	-	-	230	200	180	150	75	-	-	-	-	-
CF-6B	3	65 X 50	-	-	575	520	265	225	-	-	-	-	-	-	-	-
CF-7A	5	50 X 40	-	1	-	-	-	-	-	260	230	190	145	90	-	-
CF-7B	5	65 X 50	-	•	-	650	580	520	300	210	150	-	-	-	-	-
CF-7C	5	80 X 80	-	•	1050	900	756	-	-	-	-	-	-	-	-	-
CF-7D	5	100X100	1296	1120	1080	648	-	-	-	-	-	-	-	-	-	-
CF-7E	5	80 X 65	-	•	-	750	650	556	345	-	-	-	-	-	-	-
CF-8A	7.5	50 X 40	-	-	-	-	-	-	-	290	280	250	225	190	120	60
CF-8B	7.5	65 X 50	-	•	-	-	-	700	640	575	470	270	-	-	-	-
CF-8C	7.5	100X80	-	-	1250	1150	950	800	-	-	-	-	-	-	-	-
MODEL	HP	SIZE					(1	HEAD IN	METERS	s)DISCHA	ARGE IN	LPM				
			10	12	16	20	24	28	32	36	40	45	48	54	57	60
CF-8D	7.5	100X100	-	1458	1296	1080	750	-	-	-	-	-	-	-	-	-
CF-8E	7.5	80 X 65	-	-	1025	918	810	700	-	-	-	-	-	-	-	-
CF-9A	10	50 X 40	1	-	-	-	500	480	470	450	430	390	340	260	-	-
CF-9B	10	65 X 50	-	-	-	-	-	-	700	650	590	490	390	-	-	-
CF-9C	10	80 X 65	1270	1242	1180	1080	1026	918	810	700	486	-	-	-	-	-
CF-9D	10	100X100	-	1700	1560	1450	1566	1240	972	-	-	-	-	-	-	-
CF-10A	12.5	80 X 65	-	-	-	1026	972	950	918	810	756	540	-	-	-	-
CF-10B	12.5	100X100	-	-	1780	1725	1566	1242	648	-	-	-	-	-	-	-
CF-11A	15	65 X 50	-	5	2	Ę	56	6	0	64	68	7	'2	76	Head	in Mtr.
				43	32	3	78	30	65	350	330	2	70	216	Dischar	ge in Ipm
MODEL	HP	SIZE					(1	HEAD IN	METERS	s)DISCHA	ARGE IN	LPM				
			20	24	28	32	36	40	44	48	52	54	-	-	-	-
CF-11B	15	80 X 65	-	-	-	1026	972	918	864	756	648	540	-	-	-	-
CF-11C	15	100X100	1890	1782	1620	1350	910	-	-	-	-	-	-	-	-	-
CF-12A	20	100X80	1782	1700	1620	1510	1458	1350	1188	1026	-	-	-	-	-	-



www.malharpumps.com

"CFS" SERIES

APPLICATION

STAINLESS STEEL CENTRIFUGAL PUMP

- Milk, Cream, Butter Milk, Condensed Milk
- Fruit Juice, Beer, Wine, Sugar Syrup
- Vitamin Solutions, Sugar & Confectionery.
- RO Water, DM Water, Pure Water. Water for Injection (WFI)
- Vegetable Oil, Mineral Oil, Lub Oil etc.
- Pharmaceutical Formulations, Syrup etc.
- · Alkaline Solution / Alcoholic Drinks.
- Acids, Fine Chemicals
- Bottling Plants, Soft Drinks & Distillery
- Food Processing / Liquid Food Stuffs
- Colour dyes and Pigments / Paints
- Descaling Applications, Paper & Cement Industries
- Water Treatment Plants
- Detergent, Soaps, Paste & Shampoo
- Textile Sizing, Dyeing & Finishing Systems
- Natural Cellulose Fiber / Synthetic Fiber System
- Hot & Cold Water Pumping.

FEATURES

- As all pumps are made from rolled stainless steel, mechanical properties are far superior than cast material.
- Pore free, non-pitting and non-adhering smoother surface, so lesser friction losses, and lesser service corrosion.
- Super finish surface also ensure no ingress or emission of germs or impurities during pumping or idling which is a basic requirement of sterile hygienic application.
- Designed for CIP (clean in place) or manual cleaning
- Pumps are highly energy efficient and requires lesser NPSH to function without cavitations
- Pump can handle liquids having viscosities up to 1500 centipoises
- The pumps can work under a vacuum of 720 mm of Hg, suitable for vacuum evaporators.
- Pumps are available with open/semi open impellers.
- The best elastomers are used in the pumps to provide optimum resistance for high temperatures and chemicals.
- Minimum working / rotating parts
- Safe and quiet operation levels.
- Gentle product handling with lower maintenance and downtime cost.
- Dynamic combinations of seal faces as per customer's requirement (single seal / double seal, seal external cooling)
- Suitable for standard motor or flange type or foot cum flange type motor or engine
- Monoblock or bare pumps or with trolley
- Also with flame proof motors
- Various types of connection like tri'clove joints SMS, flanges or threaded nipple/coupling.
- Pumps with adjustable legs, available on request..

RANGE

Motor HP : 0.25 HP TO 30 HP
Head : 04 Meters to 80 Meters
Capacity : 04 Lpm TO 2000 Lpm

MATERIAL OF CONSTRUCTION

Casing : AISI 316 / 316L / 304L / 304
 Impeller : AISI 316 / 316L / 304L / 304
 Wear Plate: AISI 316 / 316L / 304L / 304
 Shaft : AISI 316 / 316L / 304L / 304
 Seal : TC/TC , SIC/SIC , SS/Carbon

or even seal in special

application

Motor Cover: SS-304 / SS-202 / SS-316Gasket : Viton / Nitrile / Silicon /

PTFE



SHEAR PUMP



www.malharpumps.com

"CFS" SERIES

WATER RATING CHART

Model	НР	Size				(Head	in Metr	es) Disc	harge	in LPN	1 at 29	00 RP	M			
Wiodei	ПР	Size	3	5	7	10	12	15	17	20	22	25	27	30	35	40
CFS-1	0.25	12 X 12	40	32	-	-	-	-	-	-	-	-	-	-	-	-
CFS-2	0.5	25 x 25	-	100	45	-	-	-	-	-	-	-	-	-	-	-
CFS-3	1	25 X 25	-	-	140	120	70	35	-	-	-	-	-	-	-	-
CFS-3A	1	38 X 38	-	-	181	95	50	-	-	-	-	-	-	-	-	-
CFS-4A	1.5	35 X 38	-	-	-	-	-	160	130	90	75	-	-	-	-	-
CFS-4B	1.5	50 X 50	-	-	-	-	250	166	85	-	-	-	-	-	-	-
CFS-5A	2	38 X 38	-	-	-	-	225	190	155	105	78	40	-	-	-	-
CFS-5B	2	50 X 50	-	-	330	250	160	80	-	-	-	-	-	-	-	-
CFS-6A	3	50 X 38	-	-	-	-	-	-	250	220	180	135	108	50	-	-
CFS-6B	3	50 X 50	-	-	-	-	-	330	300	280	225	150	85	-	-	-

MODEL	НР	SIZE		(He	ad in N		Discha 00 RPM		LPM	at	
			16	20	24	28	32	36	40	44	48
CFS-7A	5	50 X 38	-	-	260	230	190	145	90	-	-
CFS-7B	5	65 X 50	400	370	300	230	180	-	-	-	-
CFS-8A	7.5	50 X 38	-	-	290	280	250	225	190	120	60
CFS-8B	7.5	65 X 50	500	450	385	280	230	-	-	-	-
CFS-9A	10	50 X 38	-	500	480	470	450	410	350	290	190
CFS-9B	10	65 X 50	560	510	450	370	280	210	150	-	-







www.malharpumps.com

"MP" SERIES

APPLICATION

SELF PRIMING CUM CENTRIFUGAL MUD PUMPS

Public utilities:

- For pumping muddy water, sewage, polluted liquids, solid and in swimming pool.
- Dewatering Basements, Trenches, Construction sites.
- Onboard shift, as bilge, for desk wash & engine cooling
- Tiles & Marble factories, effluent plants.

Mobile Machinery:

- Cooling water for marine engines and shovels.
- Any application where priming is to be avoided.

Industry:

 Transfer of clean or dirty neutral, acid or alkali liquids containing sand, mud or solids in suspension; clean or dirty low viscosity petroleum product or solvents; milk of lime, caustic soda; washing, cooling, circulation; smoke scrubbing; emergency duty.

Civil engineering:

• Flood drainage; sewage pumping; fire fighting; recovery of dangerous liquids.

Naval duty:

• Loading and unloading; bilge pumping; washing, fire fighting, stripping, sanitary duty and circulation.

Waste treatment:

• pumping polluted, hot or corrosive waste water containing sand, mud or solids in suspension; dosing neutralizing liquids; pumping out settled sludge.

Construction industry:

• Dewatering excavation, canals or ponds; ground water dewatering with well point system or drains; water supply from wells or canals; hosing down concrete castings.

Agriculture:

• Surface irrigation; liquid manure oxygenation; transfer and spraying liquid manure or fertilizers, distribution of liquid animal feed; transfer of must; washing

TYPICAL APPLICATION

- Liquid containing sand mud or solids in suspension with PH from 5-13, smoke scrubbing, water emulsion for machine tools or grinders, cutting or quenching fluid circulation, cooling water circulation in steel mills or drawing mills, neutralizing liquid dosage, pumping out settled sludge, sump pumping liquid manure transfer and circulation.
- Water circulation in paint spray booths, stripping fuel tanks circulation Recovery of dirty solvents
- Transfer of light petroleum product such as diesel fuel, paraffin, kerosene and petrol (gasoline)
- Liquid fertilizer transfer, circulation and spraying, brackish or sea water containing sand
- Brackish or sea water washing, cooling or fire fighting in ports, auxiliary duties on board
- Marine duty, brine, sea intake and circulation of sea water in swimming pools
- Pumping out acid waster, transfer, of dilute acids, fruit juice or fluid food products
- Recovery of spills from chemical plant, transfer or circulation of caustic or potash
- At Drilling Rigs











www.malharpumps.com

"MP" SERIES

FEATURES

- Excellent, quick, automatic without foot valve up to 8 mtrs.
- · Automatic air release during priming.
- Back pull out design, so easy maintenance can be done without disturbing pipe lines.
- Dynamically balanced rotating parts ensure lesser vibrations.
- Better efficiency because of good hydraulic design.
- Minimum parts & fast repairing at low cost, pump is also available at economical rate.
- Available in Bare, Coupled, Monoblock, Belt driven & Engine driven version.
- Also offered pump with trolley / trailer to move it from one place to another.
- Monoblock pumps can withstand with wide voltage fluctuations.
- Less expensive & easily available spares.
- Pumps can be fitted with mechanical seal as per customer's requirements.
- Very simple construction with only two moving parts.
- Easy inspection of impeller.
- Large diameter solids handled. (up to 60 mm)
- High resistance. to abrasive liquids. Wear plates are easily replaced and impellers are also available with ceramic coating

Easy to install:

only the suction hose is immersed in the liquid. The pump can be set up high and dry in the most convenient position for inspection and maintenance.

Long Life:

The parts subject to wear can be easily replaced one or more times to restore the original performance.

WATER RATING CHART

MONOBLOCK & MOTOR COUPLED

MODEL	MOTOR KW/ HP	PIPE SIZE IN	SPEE D								то	TAL HE	AD IN M	ETERS								SOLID HAND
	KW/ III	MM SUC.	IN R.P.M	6	8	10	12	14	15	16	18	19	20	22	24	25	26	28	30	32	34	LING
		DEL.	13.1.111								DISCHA	RGE LI	TERS PE	R SEC	DND							MM
MP-0	0.75/1.00	40 X 40	2850	4.5	4.0	3.5	2.6	1.4	0.5	-	-	-	-	-	-	-	-	-	-	-	-	7.0
MP-1	1.5/2.00	40 X 40	2850	-	-	6.2	5.5	4.8	4.3	3.9	2.7	1.8	0.8	-	-	-	-	-	-	-	-	8.5
MP-2	2.20/3.00	50 X 50	2900	-	-	9.2	8.4	8.0	7.7	7.2	6.4	5.9	5.3	4.0	2.5	1.4	-	-	-	-	-	10.5
MP-3A	3.70/5.00	80 X 80	2900	-	-	-	-	-	-	-	-	-	10.0	9.2	8.1	7.4	6.7	5.1	3.7	1.8	-	7.0
MP-3	5.50/7.50	80 X 80	2900	-	-	-	-	-	-	-	-	-	16.3	16.1	15.4	14.7	13.9	12.4	10.1	7.9	5.4	14.5
MP-3L	3.70/5.00	80 X 80	1450	-	-	18.0	16.3	13.5	11.5	10.0	5.5	-	-	-	-	-	-	-	-	-	-	15.5
MP-4LA	7.50/10.00	100X100	1450	-	-	35.9	33.8	31.1	29.9	28.4	23.8	22.4	17.9	11.9	-	-	-	-	-	-	-	18.5
MP-4L	9.30/12.5	100X100	1450	-	-	41.4	39.4	36.5	35.2	33.5	30.4	28.2	26.1	21.9	16.9	14.0	10.0	-	-	-	-	23.0
MP-6LA	15.0/20.0	150X150	1450	-	-	66.2	63.3	59.7	57.4	54.9	48.7	45.4	42.4	34.1	23.7	-	-	-	-	-	-	34.0
MP-6L	18.70/25.00	150X150	1450	/-	-	74.9	72.4	68.6	66.1	63.9	58.4	54.9	51.9	44.9	.33.9	27.4	20.0	-	-	-	-	40.0

							Perfor	mance	Chart								
PUMP	MOTOR	RATING	PIPE	SIZE	IMPELLER DIA(MM)			то	TAL HI	EAD IN	METE	RS			SOLID SIZE	RATED SPEED	
MODEL	KW	HP	suc	DEL	22 ()	22	24	28	32	36	40	44	46	47	(MM)	(RMP)	
				<i></i>		CAPACITY IN PER SECOND											
MP-3HH	7.5	10	80	80	194		19	18	16.5	12.5	8.5	4.5	2		14.5	2900	

[•] Performance are at 2900 / 1450 rpm, 50 / 60 Hz and tested with clear Water.

Due to Constant R & D activity, details are subject to change without prior Notice.

- Due t	O COIIS	lant K 6	t D ac	LIVIL	y , u	etans	are	3ub	ject	to ci	iang	JE W	itilo	ut pi	101 1	1011	ce.						
MODEL	MOTOR	PIPE SIZE	SPEED								то	TAL H	EAD I	N ME	ΓERS								SOLID
	KW/HP	IN MM SUC.	IN R.P.M	6	8	10	12	14	15	16	18	19	20	22	24	25	26	28	30	32	34	36	HAND- LING
		DEL.								DI	SCHA	RGE I	ITER	S PER	SEC	OND							SIZE MM
MP-3L	4.0/6.0	80 X 80	1500	-	-	-	17.1	15.0	13.5	11.9	8.1	5.4	3.1	-	-	-	-	-	-	-	-	-	15.5
MP-3L	9.0/12.0	80 X 80	1800	-	-	-	-	-	22.0	21.5	20.1	19.3	18.4	16.1	13.2	11.5	9.5	5.4	-	-	-	-	15.5
MP-4LA	9.0/12.0	100 X 100	1500	-	-	-	35.7	33.2	32.0	30.6	27.7	26.1	24.4	20.9	16.6	14.0	10.9	-	-	-	-	-	18.5
MP-4L	10.5/14.0	100 X 100	1500	-	-	-	39.8	28.4	37.5	35.5	33.4	31.8	30.0	25.8	21.0	17.9	15.4	9.2	-	-	-	-	23.0
MP-6LA	16.5/22.0	150 X 150	1500	-	-	67.5	65.6	62.5	61.5	58.6	53.0	51.1	47.4	40.4	32.2	27.8	22.0	-	-	-	-	-	34.0
MP-6L	19.5/26.0	150 X 150	1500	-	-	76.8	73.8	71.4	70.2	67.5	62.2	91.4	56.3	50.1	41.4	37.7	31.4	-	-	-	-	-	40.0



www.malharpumps.com

"NSP" SERIES

APPLICATION

SELF PRIMING-CENTRIFUGAL

Public utilities:

- For pumping muddy water, sewage, polluted liquids, solid and in swimming pool.
- Dewatering Basements, Trenches, Construction sites.
- Onboard shift, as bilge, for desk wash & engine cooling.

Industrial:

- Petroleum product, Ceramic product Chemicals, Thermal plants etc.
- Tiles & Marble factories, effluent plants.

Marine Works:

• Handling liquids from docs, ports and vessels etc.

Salvage Operations:

· Fire fighting.

Mobile Machinery:

- Cooing water for marine engines & shovels.
- Any application where priming is to be avoided.

FEATURES

- Excellent quick automatic priming action without foot valve up to 8 mtrs.
- Automatic air release during priming.
- Back pull design, so easy to maintain without disturbing pipe lines.
- Dynamically balanced rotating parts ensures less vibrations.
- Better efficiency because of good hydraulic design.
- Non-clog impellers to handle solid particles up to 16 mm.
- Minimum parts, fast repairing at low cost, Also pump is available at an economical rate.
- Available in Bare, Coupled, Monoblock, Belt driven & Engine driven version.
- Also offered pump with trolley / trailer to move it from one place to another.
- Graded casting & perfect machining of all components ensure long life.
- ABLE TO OFFER PUMPS WITH CLOSED IMPELLERS FOR CLEAR LIQUIDS.
- Monoblock pumps can withstand wide voltage fluctuations.
- Less expensive & easily available spares.
- Pumps can be fitted with mechanical seal as per customer's requirement



MATERIAL OF CONSTRUCTION

• **Casing** : Cast Iron / SS-304 (CF-8),

SS-316 (CF-8M) / Alloy-20

Impeller : Cast Iron /CF-8 CF-8M/BronzeDiffuser : Cast Iron/CF-8M/Bronze

• **Shaft** : EN-8/SS 304/SS 316

• **Sleeve** : SS-410/SS 304/SS 316/Bronze

• Bearing Housing : Cast Iron

• **Sealing** : Tiwa/Carbon - Ceramic seal

TC-TC Seal





NSP-3

7.5 X 2900

80 X 80

www.malharpumps.com

"NSP" SERIES

					V	VA	TE	R R	RA1	IN	G	CH	AR	RT							
MODEL	HP RPM	PIPE SIZE		TOTAL HEAD IN METERS												SOLD HANDLIN					
	KPIVI	SIZE	6	8	10	12	14	15	16	18	19	20	22	24	25	26	28	30	32	34	HANDEIN
					DESCHARGE (LITERS PER SECOND)																
NSP-0	1.0 X 2900	40 X 40	4	2.8	2	1.5	0.5	-	-	-	-	-	-	-	-	-	-	-	-	-	7.0
NSP-1	2 X 2900	40 X 40	-	5.7	5	4	3	2.6	2	0.5	0	-	-	-	-	-	-	-	-	-	8.5
NSP-2	3 X 2900	50 X 50	-	10	9.0	8.0	7.0	6.5	5.9	2	1	0.5	0.3-	0	-	-	-	-	-	-	10.5
NSP-3L	5 X 1450	80 X 80	18.0	16.6	13.5	12	9	4	-	-	-	-	-	-	-	-	-	-	-	-	7.0
NSP-3A	5 X 2900	80 X 80	-	-	-	-	-	-	-	-	-	6.2	5.5	5.2	4.9	3.9	3.2	2.9	1	-	14.5

14 | 13.5 | 13.1 |

Performances are at 2900 RPM, 50 Hz and tested with Clear Water. Note: Special Pumps for Higher Capacity and Head available on request.

"MSEJ" SERIES MUD PUMP



FEATURES

9.4

6.9

6.1 5.5

14.5

- This self priming (economical) mud pump, available from 0.5 hp to 5 hp in monoblock and bare version, with seal and without seal.
- Pumps are in std cast iron construction only (we can offer ss impeller if required).
- Compact design.

PUMP MODEL	PIPE SIZE	R.P.M	SOLID HAND	MOTOR	RATING		HEAD IN I	WETERS 8	& DISCHAF	RGE IN LIT	ERS PER	MINUTE	
WOOLL	SIZL		M.M	KW	H.P	06 M	9 M	11 M	13 M	15 M	17 M	19 M	25 M
MSEJ-05	40 X 40	2800	5	0.37	0.50	150	84	60					
MSEJ-0	40 X 40	2800	14	0.75	1.00		270	228	174	120	42		
MSEJ-1	50 X 50	2800	17	1.50	2.00		450	372	276	168	24		
MSEJ-2	50 X 50	2800	20	2.20	3.00		540	468	372	270	168	48	
MSEJ-3L	80 X 80	1440	15.5	3.70	5.00		1050	900	750	600	330	156	





"SEG" SERIES

APPLICATION

EXTERNAL GEAR PUMP

- "MALHAR" Rotary gear pumps are useful for handling following viscous and semi viscous liquid.
- Clean lube oil, Castor oil, Coconut oil, Ground nut oil, Cotton seed oil and Hydraulic oil.
- All kind of vegetable oils.
- Paints & Varnish, Viscous Chemical, Printing Ink.
- · All Kind of fish and animal oils.
- · Soap Solutions, Glycerin, Glycol and Glue
- Sugar molasses and syrups.
- Rotary gear pumps are widely used in paper mills, refineries,
 Steel mills and textile Industries.









FEATURES

- All Positive displacement rotary gear pumps are self priming pumps with suction lift of 5 meters at mean viscosity and speed 1440 rpm
- The SEG series of MALHAR pump has a modified profile of teeth to give accurate discharge within the pressure range .
- The helical gear design delivers constant volume without any pulsation. It also reduces internal slippage and gives high volumetric efficiency.
- Compact in size and highly economical
- All these are self lubricated pumps recommended for use where the liquid to be transferred has lubrication properties hence the bearing is lubricated by the pumping fluid and do not need any external lubrication.
- Easy maintenance due to availability and interchangeability of spares.
- All MALHAR gear pumps are designed and assembled with close tolerances to reduce the mechanical losses, thus it consumes lesser power and operates at higher efficiency.





RANGE

Pressure : Up to 10 Kg/Cm²
 Discharge : 10 LPM to 500 LMP
 Pipe Size : 1/4" BSP to 3" BSP

CAST	IRON CONSTRUCTION	STAINLES	SS STEEL CONSTRUCTION
Pump Body Back / RV Cover Gears Gear Design Shaft Shaft Seal PRV Temperature Bush Bearings Special Note	CI Gr. FG 200 CI Gr. FG 200 EN-8 Single Helix En-8 H & G Oil Seal STD Steel IN Built 80°C Self-Lubricated Sntered In Built Reief valves provided in	Pump Body Covers Gears Gear Design Shaft Shaft Seal Mouting Bracket Temperature Limit Bush Beatings	CF-8M (SS-316) CF-8M (SS-316) SS-316 Nitrided Spur type Single Helix SS-316 Nitrided PTFE Gland Packing / Mechanical seal (C/TC or C/SC) Cast Iron L-Type 150°C PRFE Coated DU / PTFE Coated DU / Bronze CFT-PTFE



www.malharpumps.com

"SEG" SERIES

CAST IRON PUMP PERFORMANCE TABLE

	1	1												
MODEL	SUC DEL	CAPA	CITY				PRES	SURE	IN KG/0	CM ²				NET WEIGHT
	MM	LPM	M³/H R	1	2	3	4	5	6	7	8	9	10	KGS
			K		MC	TOR R	EQUIR	ED IN F	IP (SPP	PED 144	10 RPM)		
SEG-5	10 X 10	5	0.6	0.25	0.25	0.25	0.25	0.50	0.50	0.50	0.50	0.75	0.75	2.400
SEG-20	15 X 15	20	1.2	0.50	0.50	0.50	0.50	0.75	0.75	0.75	0.75	1.00	1.00	2.800
SEG-30	20 X 20	30	1.8	0.50	0.50	0.75	0.75	0.75	1.00	1.00	1.00	1.50	1.50	5.000
SEG-50	25 X 25	50	3	0.50	0.75	0.75	1.00	1.00	1.50	1.50	1.50	2.00	2.00	6.000
SEG-75	32 X 32	75	4.5	1.50	1.50	1.50	2.00	2.00	2.00	3.00	3.00	3.00	3.00	8.000
SEG-110	40 X 40	110	6.6	1.50	2.00	3	3.00	3.00	3.00	5.00	5.0	5.00	5.00	11.000
SEG-225	50 X 50	225	13.5	3.00	3.00	5	5.00	5.00	5.00	7.50	7.50	7.50	12.50	18.500
SEG-350	65 X 65	350	21	5.00	7.50	7.50	10.00	10.00	10.00	12.50	12.50	15.00	15.00	29.000
SEG-500	80 X 80	500	30	7.50	10.00	10	12.50	12.5	15.00	15.00	20.00	20.00	20.00	45.000

SS-316 PUMP PERFORMANCE TABLE

MODEL	SUC DEL MM	CAPA	CITY	DIFFERE		S IN AT KG/CM ² E AT 500 SSU B OIL	WT OF PUMP IN KGS (APPROX)
		LPM	M³/HR	02 KG/CM ²	04 KG/CM ²	08KG/CM ²	(* * * * * * * * * * * * * * * * * * *
SSEG-025	10 X 10	5	0.3	0.25	0.25	0.75	3.5
SSEG-50R	15 X 15	15	0.9	0.5	0.5	1.0	3.8
SSEG-50	15 X 15	25	1.5	0.5	1.0	1.5	4.0
SSEG-100	25 X 25	50	3	1.0	1.5	2.0	6.0
SSEG-125	32 X 32	80	4.8	2.0	3.0	5.0	11.0
SSEG-150	40 X 40	125	7.5	2.0	3.0	5.0	15.0
SSEG-200R	50 X 50	150	9	3.0	5.0	7.5	21.0
SSEG-200	50 X 50	200	12	5.0	7.5	10.0	22.0

VISCOSITY	SPEED	CAPACITY
UP TO 500 CST	1500 RPM	100 %
500 - 1500 CST	1000 RPM	66 %
15000 CST	750 RPM	50 %
5000 - 15000	500 RPM	33 %
15000 - 30000	380 RPM	25 %
30000 - 50000	300 RPM	20 %
50000 - 100000	200 RPM	13 %
100000 - 200000	150 RPM	10 %









"SIG" SERIES

TYPICAL APPLICATION

INTERNAL GEAR/LOBE PUMP

- Transfer from tank to tank
- Emptying of barrels
- Lubricating and cooling of bearings ,gears, mechanical seals and machine tools
- Fuel oil booster

SPECIAL EXECUTIONS

- Specially coated internals for pumping of non –lubricating liquids.
- Engineering plastics rotor set for chemicals & low viscosity fluids
- Specially designed pumps for vacuum duty applications
- Uni-directional

ADVANTAGES OF SIG PUMPS

- Single shaft well supported at both ends
- High suction lift and low noise level as well as vibrations
- High volumetric and overall efficiency
- Continuous, pulsation free flow due to axial entry in pumping element
- Compact and light weight design
- Ease of assembling and dismantling without disturbing the pipeline.
- Choice of oil seal / Mechanical seal / gland pack.
- Parts / Pumps interchangeable with well known brands.

LIQUID HANDLED

- Fuel oil
- Lube Oil
- Neutral liquids with lubricating properties

Material of construction cast Iron with STN TERED GEARS







PUMP PERFORMANCE TABLE

MODEL	PIPE SIZE	DISCH	ARGE		PF	RESSURE	IN Kg/Cm²	2		NET
	IN MM SUC			0	2	4	6	8	10	WEIGHT KGS.
	DEL	LPM	M3/HR	ı	MOTOR RE	QUIRED IN	HP (SPPE	0 1440 RPM	1)	
SIG-10	15 X 15	10	0.60	0.25	0.25	0.50	0.5	0.75	0.75	3.000
SIG-15	15 X 15	15	0.90	0.50	0.50	0.50	0.75	0.75	1.00	3.300
SIG-20	15 X 15	20	1.20	0.50	0.50	0.75	0.75	1.00	1.50	3.600
SIG-40	25 X 25	40	2.40	0.50	0.50	0.75	1.00	1.50	2.00	6.800
SIG-80	40 X 40	80	4.80	1.00	1.00	1.50	2.00	3.00	3.00	8.500
SIG-125	40 X 40	125	7.50	2.00	3.00	3.00	5.00	5.00	7.50	24.000
SIG-150	40 X 40	150	9.00	2.00	3.00	3.00	5.00	7.50	7.50	25.000
SIG-175	40 X 40	175	10.50	2.00	3.00	5.00	5.00	7.50	7.50	26.500





"FIG" SERIES

ABOUT

FUEL INJECTION GEAR PUMP

- A Range of high quality positive displacement gear pumps for fuel injection in industrial burners.
- These pumps provide fuel at finely controlled pressure and flow rates for optimum combustion resulting in long term fuel saving and reduced pollution.
- The perfectly designed and perfectly finished which having lost wax method known as investment casting & having grade 30c Iron and stainless steel
- 40 % Weight reduce compared to regular model
- Standard mounting & easy to install.

APPLICATION

- Oil Burner, Boilers, Hydraulic drive and Pressure pump
- Force feed lubrication
- Booster pump for heavy diesel engineers
- Pumping for filtration
- Bitumen tank burner
- Dryer burner of hot mix plant
- Most suitable for LSHS furnace oil, L.D.O. HSD

FEATURES

- Manufactured from specially selected material & processed to close to lerances for a long, trouble free working life.
- Gear & shaft of alloy steel & heart treated.
- Mechanical dynamic oil seal system for high temperature & high speed use, for zero leakage.
- Self lubrications, Self priming
- Built in pressure valve
- Standard mounting dimensions for easy replacement



PUMP PERFORMANCE TABLE

PUMP MODEL	SUC X DEL SIZES	CAPACITY IN	PRESSURE IN	RPM		ENDED HP
		LPH	Kg/Cm ²		3 Kg/Cm ²	30 Kg/Cm ²
MFIG-A30	3/8" X 3/8"	30	0-30	1440	0.25	1.0
MFIG-A60	3/8" X 3/8"	60	0-30	1440	0.25	1.0
MFIG-A90	3/8" X 3/8"	90	0-30	1440	0.25	1.0
MFIG-B150	½" X ½"	150	0-30	1440	0.25	1.8
MFIG-B150X2	½" X ½"	300	0-30	2880	0.25	1.5
MFIG-B300	½" X ½"	300	0-30	1440	0.25	1.5
MFIG-B450	½" X ½"	450	0-30	1440	0.25	1.5
MFIG-B600	½" X ½"	600	0-30	1440	0.25	2.0
MFIG-C1000	3/4" X 3/4"	1000	0-30		0.75	3.0
MFIG-C1500	3/4" X 3/4"	1500	0-30		0.75	3.0
MFIG-C2000	3/4" X 3/4"	2000	0-30		0.75	5.0
MFIG-C2500	3/4" X 3/4"	250	0-30		0.75	5.0
MFIG-D3000	1" X 1"	300	0-30		1.5	7.5
MFIG-D4000	1" X 1"	4000	0-30		3	12.5
MFIG-E6000	1 1/2" X 1 1/2"	6000	0-30		3	15.0



shuttle block pump





"SP" SERIES

APPLICATION

SELF PRIMING PUMP

All clear liquids without solid suspensions like diesel, petrol, LPG, oil, solvents, syrup, dm water, chemicals, steam boiler feeding, evacuation of condensate water, boosting of pressure, as a drum/barrel pump.



SP-2/3

FEATURES

- All wetted parts of pumps are made from lost wax process (investment casting), so surface finish is excellent. Smooth flow path/ hydraulic passage and no casting defects like blow holes, cracks etc. are present.
- Centripetal / regenerative impeller for better suction.
- Pumps will be normally available in CF-8m /CF-8 (Gun metal, Alloy-20) and also in other material as per customer's requirements.
- Single /multistage pumps to handle crystal clear liquids for high pressure duties.
- Very quick priming & no need of foot valves.
- Very high suction capacity up to 8 meters without much noise
- Various types of sealing arrangements as per customer's liquid's characteristics.
- Normally fitted with carbon/ceramic seal faces with teflon cup and viton rubber.
- Pumps are available in monoblock and in bare type also with flameproof motor.
- All motors are of "TEFC" type
- Pump can be offered with electro polishing for some special requirements.
- Can handle temperature up to 80°C
- Trolley mount available.
- Also available with 120 Volt / 60 Hz.
- Custom built pumps are available.



SP-1



SP-5/6

WATER RATING CHART

MODEL	HP X RPM	SIZE						HEAD	IN ME	TERS						
			5	10	15	20	25	30	35	40	45	50	60	65	75	
SP-0	0.5 X 2900	12 X 12	15	10	8	5	0					DISCH	ARGE			
SP-1	0.5 X 2900	25 X 25	38	30	22	18	12				IN					
SP-2	0.5 X 2900	25 X 25	30	26	22	15	10				LITRE					
SP-3	1 X 2900	25 X 25	50	44	40	36	22	15	10	5			PE	R MINL	JTE	
SP-5	1 X 1450	25 X 25	62	55	50	40	35	28	20							
SP-6(2-STAGE)	2 X 1450	25 X 25	80	68	62	58	52	50	42	40	35	25	18	10		

Performance are at 2900/1450 RPM, 50 Hz and tested with Clear Water.

Due to constant R & D activity, detail's are subject to change without prior notice

PUMP MODEL NO	SUCTION AND DELIEVERY	HEAD IN METER	POWER IN HP	PER	PERFOR	ICE TABI			ES							
	15 1 LPM 125 95 70 55															
SP-8(01 STAGE)	40	25	2	METER 9 15 20 25												
		20	1.5	LPM	125	120	102	95	86							
SP-9(02 STAGE)	40	25	2	METER 15 20 25 30 35												
		35	3													





www.malharpumps.com

"PP" SERIES

APPLICATION

HORIZONTAL POLYPROPYLENE

 Phosphoric acid plants, Gas washing plants, Rayon plants, caustic soda plants for corrosive acids & basics, effluent treatment handling.

FEATURES

- Small size bare / monoblock poly-propylene pumps.
- Fitted with seal / gland or (PTFE bellow Mechanical seal.)
- Shaft is of SS-304 / 316 with ceramic sleeve
- Very economical models as pumps made with minimum parts.
- Very easy maintenance.





PERFORMANCE CHART (WITH SEMI OPEN IMPELLER)

MODEL	H.P	SIZE			HEAD I	N MTR.		
			6	8	10	12	16	20
PP-2	0.5	25 X 25	0	120	110	90	DISCHARO	GE IN LPM
PP-3	1	25 X 25	0	150	142	118	60	-
PP-4	1.5	40 X 25	0	162	148	120	90	44

- Performance are at 2900 RMP, 50Hz and tested with clear water
- Due to constant R & D activity, details are subject to change without prior notice.

PLASTIC SELF PRIMING PUMP

APPLICATION

- Sea water Transfer chemical Transfer
- Barrel Transfer water Treatment

• MATERIAL OF CONSTUCTION:

All wetted parts in PP Meterial with SS 316 Shaft and Ceramic shaft sleeve

Fitted with Mechanical seal.











www.malharpumps.com

"MHPP" SERIES

APPLICATION

HORIZONTAL POLYPROPYLENE

- Water treatment Plant
- Effluent Treatment
- Filter Press for dyes and chemicals
- Fertilizer Plants Thermal and atomic power plants
- Drugs & Pharmaceutical Industries
- Descaling of Tubes
- Scrubbing of corrosive gases like Cl₂, Br, I, So2, NH3, F2 Etc.
- Excellent for vacuum ejectors
- Transferring of concentrated HCL from road tankers
- Paper & Pulp industries
- Pickling in steel rolling mills
- Caustic soda plants :

Chlorinated Brine, Conc. HCL, Dilute H2SO4 etc.

• PHOSPHORIC Acid Plants:

H3PO4, H2SO4, HF and their mixtures with or without solid (gypsum) up to 40% conc.

· Gas Washing Plants:

Scrubbed Liquids containing CL_2 , BR2, F2, I2, SO2, SO3, CO2, NH3, Gases etc. with solids replace Hast Alloy.

• Rayon Plants:

Spin bath solution (H2SO4, ZNSO4, NaSo4, etc.)

Electro Plating

MATERIAL OF CONSTRUCTION

CASING :

Top centerline discharge and Integrated flanges , Single piece , joint less casing formed out of Injection molded polypropylene / PVDF / UHMWPE.

• IMPELLER:

Hydraulically balanced and accurately matched to casing profile , the semi open type impeller with particle shroud and glass finished smooth flow passage ensure high efficiency low NPSH Performance Impeller made from compressor molded polypropylene PVDF / UHMW.

• SHAFT:

The shaft is made from SS 304 protected by shaft sleeve of alloy -20 or alumina field Teflon or ceramic.

• BEARING HOUSING:

Made form heavy duty graded casting.

• BEARING:

SKF Ball Bearing

• MECHANICAL SEAL:

Rotary part of seal is made from glass field Teflon & stationary part of seal is made from high alumina field ceramic.

• DISTANCE PIECE :

Heavy duty one piece injection molded poly propylene.

RANGE

• Head Up To: 60 mtrs

• **Pump size** : 25 mm to 150 mm

• Capacity : 180 M³/hr

• **Speed** : 1440/2880 rpm


at 50 Hz & 1750/3500 rpm

at 60 Hz

• **Temperature** : up to 110c

TEMPERATURE RESISTANCE

- PP 50 TO 80c
- PPH 90 TO 100c
- PVDF 100 TO 115c





www.malharpumps.com

"MHPP" SERIES

WATER RATING CHART

					<u> </u>					
			PEI	RFORMANC	E TABLE					
MODEL	SIZE	IMPELLER DIA	HP X RPM		CAPA	ACITY IN LE	M & (HEAI	IN METE	RS)	
MHPP-100	25 X 25	100	1 X 2900	4	6	7	9	10	12	HEAD
				200	167	133	83	50	0	FLOW
MHPP-120	40 X 32	120	2 X 2900	5	7	11	13	15	16	HEAD
				317	250	167	133	67	0	FLOW
MHPP-130	50 X 40	148	3 X 2900	9	14	17	21	25	25	HEAD
				367	300	217	133	83	0	FLOW
MHPP-160R	40 X 40	142	3 X 2900	5	10	15	18	20	23	HEAD
				417	367	250	150	83	0	FLOW
MHPP-50	75 X 40	205	3 X 1440	5	10	11	12	13	14	HEAD
				500	417	333	167	83	0	FLOW
MHPP-160	75 X 40	157	5 X 2900	10	15	20	25	27	30	HEAD
				500	433	300	133	83	0	FLOW
MHPP-55	75 X 50	212	5 X 1440	6	10	12	14	15	10	HEAD
				750	417	500	250	83	0	FLOW
MHPP-170	75 X 50	160	7.5 X 2900	10	15	20	25	30	33	HEAD
				833	667	583	333	117	0	FLOW
MHPP-40	50 X 40	190	12.5 X 2900	25	30	35	40	45	50	HEAD
				667	584	500	415	167	0	FLOW
MHPP-55H	50 X 50	210	15 X 2900	30	35	45	50	55	60	HEAD
				1134	834	583	417	250	0	FLOW









"HO" SERIES

APPLICATION

HORIZONTAL OPENWELL SUBMERSIBLE PUMP

- Ideal for fountains, domestic use in buildings,
- Hotels, gardening and irrigation, even in industries
- For clear water handling and special pumps built for high pressure and dirty water.



FEATURES

- Horizontal submersible pump set
- Water filled submersible pump set with copper motor/Aluminium Rotor
- Available in 1 and 2 stages
- High efficiency
- Made pump as per Customers special applications
- Available in cast iron / stainless steel construction
- Always remain under water, no need of priming / foot valve
- No foundation
- Maintenance free





PERFORMANCE CHART FOR OPENWELL PUMP SET

SINGAL PHASE (210V) & THREE PHASE (415V) OPENWELL SUBMERSIBLE PUMP SET

MODE	H.P	HEAD	SIZE	т	OTAL I	HEAD II	N METI	ER (50H	łz, 2800	R.P.M,	A.C.SI	JPPLY)	DISCH	ARGE	
-									IN L	PS					
		IN FEET	IN MM	6	8	10	12	14	16	18	20	22	24	26	28
HO-01	0.5	50	25X25	2.3	2	1.7	1.3	0.9	0.3						
HO-05 S	1	65	25X25	3.5	3.2	3	2.8	2.5	2.1	1.9	1.6				
HO-06 B	1	85	25X25				3.8	3.6	3.2	2.8	2.3	1.9	1.5	1.2	
HO-07	1	65	40X40		5.8	4.91	4.5	4.2	3.1	2.2	1.6				
HO-11	1.5	85	40X40					5.28	4.8	4.3	3.9	3.6	2.8	2.1	1.2
HO-13	1.5	60	50X50				5.8	5.7	4.8	4.4	3.6				
HO-14	1.5	45	65X65	10.7	10.1	9.5	8.4	6.5							
HO-22	2	85	50X50	8.3	7.9	7.5	7	6.5	5.8	5	4.4	3.5	2.5	1.9	
HO-23	2	65	65X50	11.7	11	10.6	10	9.3	8.5	7.5	6.5				
HO-34	3V7	85	65X50	11.8	11.2	10.8	10.1	9.5	8.7	7.8	6.6	5.2	3.8	2.2	



www.malharpumps.com

"HO" SERIES

WACATIP STATE ST																										
HENDING NET									W	ATE	ER	RA	TI	٧G	CH	A	RT									
HANDON MAINTENESS 2 8 900 70 10 10 10 10 10 10 10 10 10 10 10 10 10		92																						160		
HEAD NET		74																						320		
No. 1982 1.5		72																						440		
No. No.		02																			200			520		
No. No.		89																			280			610		
No. 1872 No. 1872		99																			440			099		
MAIN 1		64																			260			200		
Name		62																			009			740		
Harmonia Natural Property Harmonia H		09																			650			770		
No. No.		28																49			720			800		
No. No.		99																140			2092			828		
Mar. Supp. Mar.		54																252			992			870	80	
Hard Sign		52																440			810			892	480	
No. Size No. Size No. Size Siz		20																502			848	120		940	$\overline{}$	
No. Size No. Size No. Size Siz		48																588			988	720		968		
Head Size Name		46													9			610			920	_		972	_	
NA Suze NA NA NA NA NA NA NA N	ERS	4													250			632			972	_		978	_	-
NA Suze NA NA NA NA NA NA NA N	MET	42													_				_		_	_		980		
NA Suze NA NA NA NA NA NA NA N	AD IN	40											-		_			_	_		-	_		_	_	-
NA SIZE	出	88									-		-		_				-		_		_	_	-	-
NM SIZE		36							_		_		_		_				_		-	_		_		
Name		34							-		-		-	-	_	_		_	_			_	_	_	_	
Name		32					<u> </u>		_		_		-	_	-	_			_			_	_	_		
Name Size Name Size		\vdash					_		_		-	-	_	_	778			_	_			_		_		_
NMM 6 8 10 12 14 16 18 20 22 24 2 50X50 605 550 485 435 400 340 268 200 22 3 65X50 720 688 640 588 588 488 438 380 198 3 65X50 730 700 672 466 610 590 544 482 440 378 3 65X50 730 700 672 466 610 590 544 482 440 378 3 65X50 730 700 672 466 610 590 564 482 440 378 3 65X50 730 700 672 466 610 590 560 400 420 4 65X50 800 770 710 670 628 600 550 640 640 5 65X50 908 878 840 800 764 722 566 640 590 5 65X50 908 878 840 800 764 722 566 640 590 5 65X50 908 878 840 800 764 722 566 640 590 6 65X50 908 878 840 800 764 722 566 640 590 7 65X50 908 878 840 800 764 722 566 640 590 7 65X50 908 878 840 800 764 722 566 640 590 7 65X50 908 878 840 900 935 936 936 930 7 7 7 7 7 7 7 7 7		\vdash					-		_	_	-	_	-	_	-			-	_	_	-	-	_	_	_	$\overline{}$
Nama 6		<u> </u>					_				_	_	_													
MM			-	_	_		-		_	_	_	_	_	_	_	0 1172		_	8 1350		4 1012		0 1730	_	8 149(0 198
NM 6 8 10 12 14 16 16 18 10 12 14 16 18 10 12 14 16 18 19 12 14 16 18 19 12 14 16 18 19 19 19 19 19 19 19		-	-	_	_	_	-		_	_	-	-	-	_	_			_	138		6 101		0 179	_		0 203
NM 6 8 10 12 14 16 16 18 10 12 14 16 18 10 12 14 16 18 19 12 14 16 18 19 12 14 16 18 19 19 19 19 19 19 19			_	_	_		_	_	_	_	_	_	_		_	0 137.			8 141	0 164	8 101			_	0 150	0 210
NM 6 8 10 12 14 15 14 15 14 15 14 15 14 15 14 15 14 15 14 15 14 15 14 15 14 15 14 15 14 15 14 15 14 15 14 15 15			_	_	_	_	-	+	_	_	-	-	_		_			_	144	172	101			_		5 216
NM 6 8 10 12 NM 6 8 10 12 2 50X50 605 560 520 485 3 65X50 720 682 640 3 65X50 720 672 466 3 65X50 720 770 670 4 65X50 1010 950 900 832 5 65X50 1055 978 920 855 5 65X50 1055 978 920 868 5 65X50 928 900 868 5 65X50 1150 1095 1054 1004 5 65X50 1150 1055 1300 7.5 65X50 1700 1720 1640 10 100X100 1790 1720 1640 12.5 65X50 1560 1560 1548 12.5 100X100 1500 1500 15 100X100 1500 1500 15 100X100 1500 1500 15 100X100 1500 1540 15 100X100 1500 15 1100X100 1500 15			-	_	_	_	-	-	_	_	_	_	-		_	156		_		0 180	102		_	_	152	00 222
HP SIZE NM 6 8 10 10 10 10 10 10 10			_	_	_	_	_	-	_	_	_	-	_		-			_	149				706	_	153	226
NM 6 8 8 8 8 8 8 8 8 8			-	_	-	_	-	+	_		_		_		-	170		_			30 102			_	50 154	
HP SIZE IN MM 6 2 50X50 605 3 65X50 730 3 65X50 730 3 65X50 1010 3 65X65 1055 5 65X65 1055 5 65X65 1150 5 65X65 1166 6.5 65X60 1100 10 75X75 1100X100 10 65X50 1100 11 65X50 1100 12 65X50 1100 13 65X50 1100 14 65X50 1100 15 65X50 1100 16 65X50 1100 17 100X100 1100 18 65X50 1100 19 65X50 1100 10 100X100 1100 11 100X100 110 12 65X50 1100 13 100X100 110 14 15 100X100 110 15 100X100 110 16 100X100 110 17 100X100 110 18 100X100 110 19 100X100 110 10 100X100 110 11 100X100 110 12 100X100 110		\vdash	-	_	_	_	-	_			_		86		_					203	100	15.				
HP SIZE IN		<u> </u>	_	72	_		-		6		92	£		36 113	92		17.6	97	156					66	156	
H H 3 3 3 3 3 3 3 4 4 4 4 4 4 4 4 4 4 4		9															6			6			6			
	SIZE	M	50X50	05X50	65X50	65X65	65X50	65X65	65X50	65X65	65X50	65X65	65X50	65X65	65X50	75X75	100X100	65X50	75X75	100X100				05X50	75X75	100X100
HO-32TP HO-32TP HO-32TP HO-54 HO-55 HO-63 HO-63 HO-63 HO-63 HO-93 HO-93 HO-93 HO-93 HO-103 HO-103 HO-104 HO-104	웊				es.	e	က	က	5	22	rs.	rs.	6.5	6.5	7.5	7.5	7.5	9	9	9	12.5	12.5	12.5	15	15	15
	MODEL		HO-22TP	HO-32TP	HO-38	HO-39	HO-41	HO-42	HO-54	HO-55	HO-63	HO-64	HO-71	HO-72	HO-82	HO-85	98-OH	HO-91	HO-93	HO-94	HO-101	HO-103	HO-104	HO-151	HO-153	HO-154



www.malharpumps.com

"MMP" SERIES

APPLICATION

CENTRIFUGAL PUMP

- Irrigation.
- Industries for clear water handling
- Water supply for domestic use in apartments, Buildings and hotels.
- MMP Series Three Phase Pumps : Single stage, High speed horizontal, Centrifugal , Monoblock with volute type delivery casing

FEATURES

- Can withstand wide voltage fluctuation from 300-440 volts.
- Suction lift up to 7.5 meters.
- Top flat efficiency curve : minimum efficiency variation in the entire operating range
- Efficiency at par with internationally available pumps higher up to 10 points than minimum required by Indian standards specification
- Models are with IP 44 protection. Models with IP 55 protection are also available on request
- Class of insulation 'B' ('F' Class for 9.3 kw and 11.0 Kw ratings).
- Designed to prevent overloading and motor burning
- Dynamically balanced rotating parts ensure minimum vibrations
- Replaceable wearing parts results in longer life
- Designed for automatic air release during priming
- Continuous rated motor
- Inside and outside of pump covered by anticorrosive paint

RANGE

• **Head** : Up to 90 meters

• Capacity: Up to 40 liter per second

• Power rating: Up to 30 hp

MATERIAL OF CONSTRUCTION

Impeller : cast iron
 Delivery casing : cast iron
 Motor body : cast iron
 Shaft : EN-8
 Shaft sleeve : SS - 410

OPTIONAL SUPPLY

• Impeller : Bronze / stainless steel

Shaft : Stainless steelShaft Sleeve : Chrome Steel









Flange mounted bare pump model



^{*}Are avaliable in mobonoblock seal version only and also as a bare pump and flange mounted version with different MOC



www.malharpumps.com

"MMP" SERIES

WATER RATING CHART

•				AP	PROX	IMATE	PERF	ORMA	NCE C	OF MM	P SER	IES, 2	POLE,	MONO	BLOC	K PUN	/IP,				
						RATE	VOL1	AGE,	50 HZ,	THRE	Е РНА	SE A.	C. POV	VER SI	JPPLY						
	PUMP MODEL	POV	VER	PIPE	SIZE							ТОТА	L HEA	D IN M	ETER						
	MODEL	RAT	ING			6	8	10	12	14	16	18	20	22	24	26	28	30	32	34	36
		KW	HP	SUC	DEL						CAPA	CITY	N LITE	RS PE	R SEC	OND					
	MMP-0515	0.37	0.5	25	25	2.0	1.9	1.8	1.0	0.2											
	MMP-130	0.75	1.0	25	25			2.7	2.3	2.1	1.8	1.3	0.9	0.7	0.4	0.0					
	MMP-115	0.75	1.0	40	40		5.4	4.7	3.8	1.7	1.5										
	MMP-224	1.5	2.0	50	50		5.8 5.3 5.0 4.7 3.5 3.0 2.0 2.0 1.2														
*	MMP-325	2.2	3.0	65	50			9.2	8.8	8.4	7.9	7.4	7.0	6.4	5.8	4.9					
*	MMP-335	2.2 3.0 50 40							5.0	4.9	4.8	4.7	4.6	4.4	4.2	4.0	3.8	3.6	3.2	2.7	2.0
	MMP-515	3.7	5.0	100	100	32.8	31	28.0	24.2	19.0	12.8										
	MMP-520	3.7	5.0	80	80	23.5	22.8	21.9	20.8	19.4	17.7	15.9	13.9	10.8							
	MMP-527	3.7	5.0	80	65						14.2	13.4	12.6	11.6	10.3	8.7	5.8				
*	MMP-538	3.7	5.0	65	50								8.5	8.4	8.3	8.1	7.8	7.6	7.1	6.5	5.8
	MMP-822	5.5	7.5	100	100	A			27.1	25.5	23.9	22.0	20.0	17.5	14.2						
*	MMP-830	5.5	7.5	80	65						19.0	18.2	17.3	16.4	14.2	13.0	11.1				
	MMP-837	5.5	7.5	65	65										12.6	12.4	12.1	11.8	11.3	10.0	9.2
	MMP-1030	7.5	10.0	100	100				31.9	30.7	29.4	28	26.5	25	23.3	21.2	17.5		13		
	MMP-1331	9.3	12.5	100	100							33.3	32	30	28.5	26	23.3	19.5	13		
	MMP-1537	11	15.0	100	100							36.7	35.8	34.1	33.3	32	30	27.6	25	20	17.5

	PUMP MODEL	POV	VER	PIPE M								TOTA	L HEA	D IN M	ETER						
	IIIODEE	RAT	ING			28	32	36	40	44	48	52	55	60	64	68	72	76	80	90	94
		KW	HP	suc	DEL						CAPA	CITY IN	I LITE	RES P	ER SE	COND					
*	MMP-550	3.7	5.0	50	40			4.1	3.9	3.7	2.7	2.0									
*	MMP-852	5.5	7.5	65	50		8.6	8.1	7.5	6.8	5.9	4.5	3.5								
	MMP-1040	7.5	10.0	80	65	17.8	15.9	13.3	9.5			18 M HEAD AT 20 LPS									
	MMP-1065	7.5	10.0	65	50				7.5	7.1	6.8	6.4	6.0	5.3	4.3	3.0					
	MMP-1348	9.3	12.5	80	65	17.9	17.0	16.0	14.8	11.6					20 M	HEAD	AT 19	LPS			
	MMP-1372	9.3	12.5	65	50					8.0	7.9	7.8	7.6	7.2	6.2	5.6	3.0				
	MMP-1555	11.0	15.0	80	65		19.2	18.3	17.3	15.8	14.6	11.0	9.7								
	MMP-1575	11.0	15.0	65	50						8.3	8.0	7.8	7.4	7.0	6.5	5.8	4.5			

PERFORMANCE TABLE (SPEED 1450 RPM) DISCHARGE IN LPS															
PUMP MODEL	KW	HP	suc	DEL		TOTAL HEAD IN METER									
						5	6	8	10	12	14	16	18	20	22
MMP-512	3.7	5	100	100	1		34	31	27	22					
MMP-810	5.5	7.5	150	150	1	63	60	53	41						
MMP-818	5.5	7.5	100	100	1				34	32.1	29	25.5	19.2		
MMP-1014	7.5	10	150	150			73	68	51	30.4	18.3				
MMP-1022	7.5	10	100	100							36.3	33	29.2	24	18



www.malharpumps.com

"BPO" SERIES

BACK PULLOUT PUMPS (WATER & CHEMICAL PUMPS)

APPLICATION

For pumping Clear / Turbid water / Chemicals & Volatile Liquids. Air conditional plants , power station , Mine Drainage , Sprinkle systems fire fighting , Booster service , Oils Brine.

STANDARD: AS PER DIN 24255/6 & ISO 2858

OPERATING RANGE

- Delivery size up to 250 mm
- Capacity up to 990M³/hr
- Head up to 120 meters
- RPM 500 to 3600









"ACH" SERIES

BACK PULLOUT PUMPS (SLURRY APPLICATION)

APPLICATION

- "ACH" Type pumps are used in Chemical & Petrochemicals Industry, Food Industry, Dyeing, Sugar Industry, Paper & Pulp Industry, Fertilizer Units & Etc.
- Handling of all types of Liquids , Acids , Alkalis , Dyes ,
 Hydrocarbons , Corrosive Slurries (Solids Up to 15 mm) , Green ,
 Black Liquor , Pulp (Consistency up to 2%) & Etc.

DESIGN

- "ACH" Type pumps are used in Chemical & Petrochemicals Industry, Food Industry, Dyeing, Sugar Industry, Paper & Pulp Industry, Fertilizer Units & Etc.
- Handling of all types of Liquids , Acids , Alkalis , Dyes , Hydrocarbons , Corrosive Slurries (Solids Up to 15 mm) , Green , Black Liquor , Pulp (Consistency up to 2%) & Etc.

OPERATING RANGE

Capacity: Up to 600 M³/Hr

Head : Up to 180 Mtrs (590 Feet)

Temperature : Up to 200° C (392° F)

Casing Pressure : Up to 24 Kg / cm²

Pump size (Delivery bore)

: DN 25 mm to DN 200mm

Speed: Up to 2900 rpm

Direction of rotation

: Clockwise from drive end





"PS" SERIES

BACK PULLOUT PUMPS (PULP APPLICATION)

APPLICATION

"PS" Type pumps are used in paper & pulp industry, food industry, sugar industry, efficient plants, sea water desalination plants, chemical & petrochemicals industry, power stations and absorption plants in environmental engineering & etc. Handling of pulp & paper stocks up to 5% consistency heavily contaminated liquids, raw sewage, chlorinated water & etc





OPERATING RANGE

Capacity : Up to 600 M³/Hr

Head: Up to 180 Mtrs (590 Feet)

Capacity: Up to 2500 M³/Hr

Head : Up to 80 Mtrs (262 Feet)
Temperature : Up to 140 C (284 F)
Casing Pressure : Up to 22 Kg / cm²

Pump size (Delivery bore)

: 65 mm to 400 mm

Speed: Up to 1480 rpm

Direction of rotation

: Clockwise from drive end



www.malharpumps.com


THERMIC FLUID PUMP

APPLICATION

These pumps are normally made from WCB/SS Material which are able to withstand with high Temperature application and hot oil transfer in boiler. Our pumps are suitable for both organic and inorganic fluids and used in oil refineries, food, chemical, textile industries and sea water desalination plants. These pumps are equipped with water/self cooling feature that makes them suitable for the applications in heat transfer plants and handling of organic heat transferring of oils. In compliance with the latest industry standards, these pumps are designed with heavy duty bearings.

OPERATING RANGE

 Capacity : up to 250 M³/hr Temperature : up to 350°c • TDH : up to 95 mlc • Working Pressure : up to 20 Bars Delivery Size : up to 100 mm : 960/1450/2900 rpm. Speed



HORIZONTAL SPILT CASING PUMP

FEATURES

- Horizontal and vertical Execution and Centre Line Suspension
- Gland Pack / Mechanical Seals
- 3 stage HSC Pump with Head up to 170 mtrs and flow up to 350 m3/hr for Condensed Extraction.
- Bush Bearing arrangement
- Bearing Cooling arrangement
- High head pumps have Double Volute Casing
- •Two stage pump-single entry closed type with Impellers Back to Back
- · Capacity up to 18000m3/hr
- · Head up to 270m







APPLICTION

- Water supply
- **Building Services**
- 3. Circulating Water Systems
- 4. Paper Mills
- 5. Water / Effluent Treatment
- 6. Pharmaceuticals
- 7. Irrigation
- 8. Sugar Mills
- 9. Ports and Docks
- 10. Vegetable Oil Mills
- 11. Air Conditioning
- 12. General Industry Requirements
- 13. Fire fighting

IN-LINE CENTRIFUGAL PUMP

APPLICATION

- "MALHAR" Volute casing IN-LINE centrifugal pumps Type
- RIL are space saving pump units designed for easy installation and used generally for circulating clean non-aggressive fluids.
- Water supply Systems
- Water circulation /Transfer
- Hot water Circulation
- Agriculture
- Industry
- Ship Building
- Cooling Towers
- · And many other Applications

OPERATING RANGE

- Horizontal and vertical Execution and Centre
- Capacity: up to 280M³/hr
- Head : up to 95 mtr
- Higher capacity and available on request
- **Material of Construction:**

CI/Bronze/SS Etc.





www.malharpumps.com

RUBBER LINED PUMP/CERAMIC COATED

FEATURES

Construction :

All wet parts coming in contact with liquid pumped are either lined on cast Iron or made appropriate corrosion resistance Non-Metalics.

• Drive:

Pumps are mainly arranged from a coupling drive or V belt drive on request

• Impeller:

Semi-Open type rubber lined Impeller handles maximum solid particles without load on pump's Efficiency

• Shaft:

EN-9 OR SS 316

• Sleeve:

Alloy-20, Ceramic, FRP

• Ball Bearing:

Inboard bearing is pressed on shaft (En-9 / SS 316) and is free to float axially in frame which carries radial load only. Outboard bearing is shouldered red and locked on shaft with locknut and washer and in bearing housing to carry radial and any unbalanced thrust load. All bearing fits are precision bored.

· Gland Packing:

Pumps are fitted with gland packing compatible with the liquid to be handled.

For Abrasive Liquids:

Suspension with fine abrasive solids
Up to 3 mm slurries , Calcium Hypochlorite,
Potassium Hypochlorite , Copper Oxychloride ,
Iron Ore Slurry, Coal Ash Slurry , River-Bed Gravel Abrasive Silt.

APPLICTION

- Hydraulic Acid at all Concentrations
- Dilute Sulphuric Acid
- Pigment Slurries
- Lime Slurry / Milk of Lime
- Phosphoric Acid Solutions
- Paper Stock
- Industrial effluents
- Ore Slurries
- Acidic Slurries
- Abrasive Slurries
- Sea Water

OPERATING RANGE

- 10 M³/hr 40 M³/hr
- Head Up to 20 meters
- Liquid Column

(Higher Models Available on Request.)





PTFE LINED PUMPS

FLUORO-POLYMER LINED-PVDF/FEP/PFA LINED

These pumps are designed for handling of most served industrials duties & available in variety of lining materials to suit different requirements involving highly aggressive media at elevated temperature.

The wet parts of the pumps are lined with following fluoro-polymers.

- 1) PVDF (Polyvinyldene fluoride)
- 2) FEP(Fluorinated ethylene propylene)
- 3) PFA (Perfluoroalkoxy)

These pump has excellent chemical as well as temperature resistance similar to PTFE & is cost effective alternative to expensive metals & alloys like hast alloy, tantalum, nickel etc.

OPERATING RANGE

- Permits applications all aggressive, corrosive or toxic media
- Up to 200°c with or without abrasive slurries
- Max Head : Up to 100 MWC
- Max Capacity : Up to 200 M³/hr







www.malharpumps.com

FLAME PROOF PUMP

APPLICATION

These pumps are made with flame proof / explosion proof motor these pumps are self priming type, centrifugal type, vertical sump pumps type, mud pump type, gear type, multistage pump type, or any other type pump can be made as per requirement of customer. These pumps are widely used to handle petrol, kerosene, diesel, oil and solvents handling. Motors can be available with CMRI & DGMS certificate on request material of pumps & sealing arrangement can be made as per customer requirements or as per material to be handled.

Monoblock pumps available on Request

OPERATING RANGE

Capacity : up to 250 M³/hr
Head : 200 MTRS
Speed : up to 3600 RPM



HORIZONTAL HIGH PRESSURE MULTISTAGE CENTRIFUGAL PUMP

Pumps are single suction multistage segment centrifugal pumps which adopt energy-efficient hydraulic model, confirm to centrifugal pump technical condition with wide performance range, high efficiency, reasonable structure, safe and steady operation, low noise, long life performance, easy installation and maintenance.

APPLICATION

- Irrigation Sprinkler Installations
- Water Supply
- Pressure Boosting Multi stories buildings, Hydro – Pneumatic
- Water Works Fire Fighting Mining wash down Applications
- Hydraulic press / Circuits transfer & circulation hot & cold water
- Boiler feed pumps Condensate pumps

OPERATING RANGE

• Capacity : 2500 LPM Maximum • Head : 400 Mtrs Maximum

• **Size** : 1" to 6"

• **Temperature** : 140°c Maximum



FIRE FIGHTING PUMP

APPLICATION

A fire pump is a part of a fire sprinkler system's water supply and can be powered by electricity, diesel or steam. The pump intake is either connected to the public underground water supply piping, or a static water source (e.g. tank, reservoir, lake). The pump provides water flow at a higher pressure to the sprinkler system risers and hose stand pipes. A fire pump is tested and listed for its use specifically for fire service

(by a third-party testing and listing agency if required)

OPERATING RANGE

Capacity : 3000 US GPM,

Head :348 PSI,

• **RPM** : AS Per Your Requirement

• **Frequency** : 50 Hz / 60 Hz









www.malharpumps.com

HIGH PRESSURE PLUNGER PUMP

"Malhar" High-Pressure (simplex / duplex / triplex / sixplex) plunger pump is a positive displacement pump. which can deliver high flow stream at high pressure with high efficiency. These pumps are also know as hydro test pump, pressure test pump, hydrostatic test pump.

OPERATING RANGE

Flow Range
 Pressure Range
 Up to 30,000 LPH
 Up to 1000 Kg / Cm²
 30°C / TO 300°C

• M.O.C : AISI 316, AISI 304, AISI 410, CS,

ALLOY-20, HASTELLOY C & B, TITANIUM,

MONEL, ETC

• Wet And Cartridge : Single / double acting

(simplex / duplex / triplex / pentaplex)

plunger

• Valve : Ball, Cone, Plate , Wing with or

without spring loaded

• **Gland Packing** : U seal (PTFE, CHEVRON, PU) / Square rope.

• **Options** : Pressure relief valve, Pulsation Damper,

Instrumentation and automation, completer Pumping systems

APPLICATION

- Airport & Ship Yards.
- Railway Workshop & Cleaning Yards.
- State Transport & Workshop.
- Industrial & Agriculture Purpose.
- Auto Two & Four Wheel Workshop for washing /cleaning application.
- RO water and sea water high pressure application.









DOSING-METERING PUMPS & DOSING SYSTEM

Dosing- Metering Pump is single acting reciprocating type positive displacement controlled volume pump which can deliver flow streams at adjustable & controlled rates in required process conditions. These pump are also known as injection pump, feed pump, proportioning pump, leak-less pump.

APPLICATION

- Water treatment chemical dosing.
- Effluent-Sewage treatment chemical dosing.
- Chemical Solution preparation and metering package
- Corrosion Inhibitor dosing.
- Odorizing Injecting systems.
- · Additive or catalyst injection package
- Hp-Lp dosing systems for boilers
- · Polymerization additives
- Preparing-cleaning-Disinfecting solution dosing for CIP

UP to 1000 LPH Max Pressure 150 Bar











www.malharpumps.com

PISTON PUMP

APPLICATION

- Agriculture / Industrial purpose
- Mineral Water & Soda Water Plants
- State Transport & Workshop
- Auto Two & Four Wheel Workshop
- Boiler & Steam Engines
- Railway Workshop & Cleaning Yards
- Airport & Ship Yards

BENEFITS

- Minimum Maintenance
- Very Easy to Operate
- Energy & Water Saving

STANDARD ACCESSORIES

- Overflow Control Valve
- Pump Stand
- Motor-Pump Pulley , Pipe T
- Piston Ring Set
- Nozzle Set , Pipe Nipple , Pipe Bend

DESCRIPTION	2 PISTON CI/SS	3 PISTON CI/SS	KE-3-40 CI/SS	KE-3-70 CI/SS
MINIMUM PRESSURE/NORMAL WORKING PRESSURE	200 PSI	300 PSI	710 PSI	995 PSI
MAXIMUM PRESSURE	350 PSI	450 PSI	1137-1422 PSI (8	0-100 Kg/Cm²)
PUMP RPM	600	540	350	360
BEARING HOUSING	CI OR ALU. DIE CAST	CI OR ALU DIE CAST	CI OR ALU DIE CAST	CI OR ALU DIE CAST
PRESSURE CHAMBER	CI/SS304/SS 316	CI/SS304/SS316	CI/SS304/SS316	CI/SS304/SS316
PISTON	SS-304 OR SS 316	SS-304 OR SS-316	SS-304 OR SS-316	SS-304 OR SS- 316
ELECTRIC MOTOR	1.5HP X 1440 RPM	3HP X 1440 RPM	5HP X 1440 RPM	5/7 HP X 1440 RPM







PULSATION DAMPENER

APPLICATION

- Energy storage
- Pulsation Damper/dampener
- Volume Compensator
- Pressure Compensator
- Emergency Energy Reserve
- Counter Balance
- Hydraulic line shock Damper
- Shock Absorbe
- Hydraulic Spring
- Fluid Separator













Max Pressure: 300 bar, moc-SS/MS/PP

Max Capacity: 200 Ltr, Blader/Diaphrgm make/Rubber/PTFE ETC.



www.malharpumps.com

"SHP" SERIES

APPLICATION

SELF PRIMING MULTISTAGE PUMP

- Irrigation Sprinkler installations water works / fire fighting mining
- Fuel pumping Handling volatile liquid wash down applications
- Hydraulic press / circuits Transfer & circulation hot & cold water
- Boiler feed pumps Condensate pumps

FEATURES

- Vertically split suction, intermediate and discharge casings clamped together by external tie bolt and sealed with gaskets
- Grease lubricated Antifriction Bearings designed to meet the requirements mounted on one or both side.
- Pump uses soft graphite lubricated asbestos. Special design of stuffing boxes with mechanical seals are available
- The suction and discharge nozzles are top vertical.
- The flanges are oval flange around flange as required by the design
- The round flanges when provided correspond to international standards
- The direction of rotation is clockwise as viewed from the driving end
- For suction more then 4 mlc the capacity reduces pump must be filled with liquid before they are started for the first time.



Sizes : 1" to 2.1/2"
Capacity : 550 LPM
Head : 280 mlc Max
Temperature : 100°C Max ,

more available on request

• Suction Lift : 8 mlc Max

SHP-OF SPECIFICATION

• Sizes : 1" to 2.1/2" • Sizes : 1" to 2.1/2" • Capacity : 550 LPM • Head : 280 mlc Max

• **Temperature** : 100°C Max , more

available on request

Shaft sleeve : SS - 410Suction Lift : 8 mlc Max

CMS SPECIFICATION

Sizes : 1" to 2.1/2"
 Sizes : 3" to 5"
 Capacity : 2500 LPM
 Head : 80 mlc Max
 Suction Lift: 8 mlc Max











www.malharpumps.com

"SHP" SERIES

WATER RATING CHART

	SELF PRIMING MULTISTAGE BARE PUMP PERFORMANCE TABLE															
MODEL	PUMP SIZE	NO OF STAGE	RPM	WEIGH T IN KG	MOTO R KW	MOTO R HP	DUTY POINT	HEAD & DISCHARGE								
SHP 25-1	25x25	1	1440	17	0.75	1	15	HEAD IN METER	10	15	25	35	40			
					1.1	1.5	25	L.P.M	65	55	40	30	20			
SHP 25-2	25x25	2	1440	20.5	1.1	1.5	25	HEAD IN METER	15	25	30	40	50			
					1.5	2	40	L.P.M	65	55	45	35	25			
SHP 25-3	25x25	3	1440	24	2.2	3	40	HEAD IN METER	20	40	60	80	100			
					3.7	5	80	L.P.M	65	50	40	25	10			
SHP 25-4	25x25	4	1440	25	3.7	5	60	HEAD IN METER	40	60	80	100	135			
					5.5	7.5	100	L.P.M	55	45	35	25	10			

	SELF PRIMING MULTISTAGE BARE PUMP PERFORMANCE TABLE															
MODEL	PUMP SIZE	NO OF STAGE	RPM	WEIGH T IN KG	MOTO R KW	MOTO R HP	DUTY POINT	HEAD & DISCHARGE								
SHP 40-1	40x40	1	1440	24.2	1.5	2	25	HEAD IN METER	15 25 35 45 55							
					2.2	3	35	L.P.M	110	95	80	60	45			
SHP 40-2	40x40	2	1440	29.3	2.2	3	45	HEAD IN METER	25	45	65	75	95			
					3.7	5	65	L.P.M	105	90	70	60	40			
SHP 40-3	40x40	3	1440	36.2	5.5	7.5	60	HEAD IN METER	40	60	80	100	130			
					7.5	10	80	L.P.M	125	115	105	90	75			
SHP 40-4	40x40	4	1440	41.3	7.5	10	80	HEAD IN METER	60	80	100	130	150			
					9.3	12.5	130	L.P.M	130	120	115	100	90			

	SELF PRIMING MULTISTAGE BARE PUMP PERFORMANCE TABLE														
MODEL	PUMP SIZE	NO OF STAGE	RPM	WEIGH T IN KG	MOTO R KW	MOTO R HP	DUTY POINT	HEAD & DISCHARGE							
SHP 50-1	SHP 50-1 50x50 1		1440	44	2.2	3	15	HEAD IN METER	10	15	20	25	35		
					3.7	6	35	L.P.M	300	270	250	200	150		
SHP 50-2	50x50	2	1440	54	5.5	7.5	40	HEAD IN METER	10	20	40	50	65		
					7.5	10	50	L.P.M	325	290	220	180	110		
SHP 50-3	50x50	3	1440	64	9.3	12.5	60	HEAD IN METER	20	60	80	95	105		
					11	15	105	L.P.M	340	260	220	190	160		
SHP 50-4	50x50	4	1440	75	15	20	110	HEAD IN METER	30	60	90	110	140		
					18.7	25	140	L.P.M	330	260	210	160	70		



www.malharpumps.com

"LPG" PUMPS SPECIFICATION

AC LPG & DC LPG SPECIFICATION

• Pump Type : AC (Electric supply)

LPG Diaphragm Pump,

• Pump Type : 12 Volt DC (Battery Operated)

LPG Diaphragm Pump,

Pump Make : "MALHAR"

• Pump Model : MD-AC-1/MD-DC-1

• Suction x Delivery Sizes: 1/4 " x 1/4 ",

• Pump Capacity : 15 kg in 8 Minute i.e. 2.14 kg/Minute

• DC Pump Capacity : 15 kg in 10 minutes

Maximum Pressure : 12 Kg/Cm²,
 DC PUMP Maximum Pressure : 12 Kg/Cm²,
 Pump Weight : 16 kg approx

AC MOTOR SPECIFICATION

0.5 hp x 1450 rpm,

Non Flame Proof Motor

Totally enclosed Fan cooled Squirrel cage Induction Motors, Horizontal Foot mounted

B3 Construction,

Continuously rated S1 Duty

suitable for single phase, 220 volts, 50 Hz,

AC Supply

(110 volts or 60 Hz Available on request) with ambient 45°C & class "F" Insulation.

DC MOTOR SPECIFICATION

12 Volt DC PMDC Motor suitable for above pump, Takes approximately 3 ampere current.



AC LPG



DC LPG



FLP LPG

MANUAL LPG PUMP TECHNICAL SPECIFICATIONS

• Pump Type : Manual LPG Pump Piston Type 4 way

non Return Valve Arrangement,

Pump Make : "MALHAR",


• Pump Capacity : 15 kg/15 Minute i.e. 1 kg/Minute,

depend on nos of stroke per minute,

Pump Model : MMLPG-1,
 Suction X Delivery sizes: ¼ " x ¼ ","
 Maximum Pressure : 5 Kg/Cm²
 Pump Weight : 6 kg approx







PNEUMATIC PUMP

The pump is of piston type and having suction & delivery size of ¼" inch with filter on suction side. Pump will run with Pneumatic power. Pump is connected with pneumatic cylinder which runs on air pressure (air pressure will come from air compressor) minimum air pressure will be 2kg & max will be 10kg. Number of strokes will depend upon pressure of air. Normally at 8kg/cm2 pressure pump has 120 strokes/minute and every stroke has capacity of transfer of 0.6 Litre.

This pump is ideal to suck vapor also and it is 100% fire proof.

Pump is also available with air compressor and sound proof canopy on request.



www.malharpumps.com

ROTARY VANE PUMP TECHNICAL SPECIFICATIONS

Pump Type : Rotary Vane Pump,


Pump Make : "MALHAR"
Pump Model : RV-1,
Inlot y Qutlet size : 16" y 16"RSE

Inlet x Outlet size : ½" x ½"BSP,
 Pump Capacity : 7 kg/minute,
 Maximum Pressure : 6 Kg/Cm²,

• Pump Weight : 5 kg approx (without motor)

REQUIRED MOTOR SPECIFICATIONS

1 hp x 2900 rpm , Non Flame Proof Motor Totally enclosed Fan cooled Squirrel cage Induction Motors Horizontal Foot mounted B3 Construction, Continuously rated S1 Duty suitable for single phase , 220 volts , 50 Hz , AC Supply (110 volts or 60 Hz Available on request) with ambient 45°C & class "F" Insulation.





ROTARY VANE TYPE PUMP

FEATURES

Built in or External Relief Valve Various Sealing option with internal/outside mounted seals Pumps offered in Cast Iron/Cast Steel/ Stainless Steel Replacing the vane is simple and easy Vanes self adjusted for wear ensuring performance for longer duration Vanes of stainless steel, Bronze, Carbon, PTFE

Virtually pumps any liquid and handless any viscosity High pump Capacities compared to gear pumps and Lobe pumps Requires low NSPH, hence ideal for handling Liquid Gas Like LPG, Butane Wide range of capacities from 10 lpm to 5000 lpm

MODEL	INLET/OUTLET SIZE	DISPLACEME NT FOR 100 REV IN LITS	CAPACITY 100 REV LTRS	CAPACITY AT MAX SPEED LTRS/HR
LV-15	½" X ½"	1440	1.75	1500
LV-25	1" X 1"	1440	3.4	3200
LV-40	1 ½" X 1 ½"	1440	10.3	9000
LV-2	2" X 2"	960	38	18000
LV-3	3" X 3"	960	50	28000
LV-4	4" × 4"	600	150	80000
LV-5	5" X 5"	500	240	90000
LV-6	6" X 6"	500	350	125000





www.malharpumps.com

SCREW PUMP

APPLICATIONS

•The main components which characterize the pump are a metallic single helical rotary part ROTOR and fixed double helical resilient polymer part STATOR in which the rotor turns and thereby a complex progressive sealing line (cspl) is maintanined. Whilst the rotor rotates inside the stator, the cavities formed between them progresses from suction to discharge end, gently carrying the media.

DRIVE ARRANGEMENTS

- •DIRECT drive lectric motor, geared motor, gear box, Mechanical Speed Variator, Eddy Current DC Drive, Hydraulic, Pneumatic, Petrol & Diesesl Engines.
- For accurate and variable flow rates, AC Variable frequenc Drives can be used.

SPECIFICATION

• Flow Rate: UPTO 100 M³ / Hr • Differential Pressure 24 Bar

(for more system pressures, contact

factory assistance)

 Viscosity : UP TO 1,00,000 cst Temperature : UP TO 150°C

 Suction Lift : 8 mlc Max



MATERIAL OPTIONS

 Housing Parts : AISI304, AISI316,

AISI316I

 Rotor & Shaft : AISI304, AISI316,

AISI316L

: NBR, HNBR, EPDM, Stator

CSM, Q

white, food grade, abrasion resistant & high temperature resistant variants.

TRIPLE SCREW PUMP & TWIN SCREW PUMP

FEATURES

- Separate Screw and Shaft Assembly.
- Combination of material possible for screw & shafts.
- Independent Material of construction for Screw & Shaft respectively.
- Replacement needed for damaged part only.
- Change in performance characteristics possible by changing screws only.
- Change in pump design possible from long shaft to small shaft and Vice versa.
- · Compact Design.
- Extremely good suction capability.
- Various Combinations Of Materials available.
- Pumps With Replaceable Liners.
- Partial/Full Heating Jacket Available In Various Designs.
- Different Sealing Arrangements Possible.
- Low NPSH Requirement.
- Casing Available in different Cast And Fabricated Design.
- · Low maintenance cost.

APPLICATIONS

- Triple Screw Pumps with external or internal bearing are available in horizontal or vertical constructions, with or without heating arrangements and have single mechanical seals for shaft sealing.
- · They handle all neutral lubricating liquids, have a compact space saving design and are self priming. Due to the precise manufacture of the screws and their profile, the possibility of getting a high suction lift is ensured. They operate continuously and run noiselessly.





www.malharpumps.com

"LOBE" PUMPS

A range of High Quality Hygienic Stainless Steel Positive Displacement Pumps for use in the food Process Industries

SALIENT FEATURES

- These Pumps are meant for high Mechanical Efficiency means less energy Consumption, Lower Cost Smaller Motors, Lower Drive Costs.
- Easy-clean pump of head which is ideal for in place cleaning, or can be rapidly stripped for manual cleaning, without disconnecting the pipe work.
- Positive, Uninterrupted Displacement by specially designed rotors creates a steady, gentle pumping action which does not shear, agitate or aerate the product.
- Pumping chambers are without pockets or crevices to harbor bacteria or contaminants. No Contact between moving parts and no internal bearings in the pump head.
- Solid stainless steel, ASI 316 quality, pump head, rotors and shafts. Food quality rubber covered and plastic rotors are also available.
- Robust, Cast Iron gear case enclosing oil Lubricated rolling bearings are precision timing gears.
- Generous distance separating the pump head from the gear case.
- End Connection / Port Flanged / Threaded Customized.



TYPICAL APPLICATIONS FOR POSITIVE DISPLACEMENT

· Dairy:

Cream, Milk, Cheese, Curd & Whey, Cottage, Cheese, Yogurt, Margarine, Butter

· Bakery: -

Batters, Flavorings, Frostings, Fruit Fillings, Fat & Oils , Sweeteners , Yeast Slurry Dough.

· Meat Packing:

Meat-Emulsions, Ground Meat, Pet Foods, Extracts, Minced Meat, Sausage Meat.

• Beverage:

Beer, Wort, Yeast, Alcohols & Wines soft Drinks, Fruit Concentrates, Fruit Drinks, Essences.

Pharmaceutical:

Pill Pastes, Syrup, Slurries, Extracts, Latex Emulsion.

· Canning :-

Tomato Paste, Fruit Paste, Cream Style, Vegetables, slurries, Puddings, Jams, Jellies, Salads Dressings, Mayonnaise, Baby Foods, Soups, Stews.

Confectionery :

Syrups, Cream Fillings, Chocolates, Coffee Caramel.

Cosmetics:

Heand & Face Creams, Lotion Shampoos, Dyes, Alcohols, Essential Oils.

MODEL	PORT CONNECTION	MAXIMU	M HEAD	MAX	PUMP MAX	CAPACITY
	CONNECTION	BAR PSI			LPM	IGPM
LOBE-100	25 MM (1")	7	100	960	100	22
LOBE-150	38 MM (11/2")	7	100	960	100	35
LOBE-200	50 MM (2")	7	100	720	300	67
LOBE-250	65 MM (21/2")	6	87	720	450	100
LOBE-300	80 MM (3")	80 MM (3") 7.6		600	480	110
LOBE-400	DBE-400 100 MM(4")		72	600	750	168

OPTIONS

- Manual Control By-pass
- Relief Valve
- Jacked Rotor case
- Electric Heating Tapes
- Trolley







www.malharpumps.com

SEWAGE & DEWATERING SUBMERSIBLE PUMPS

APPLICATIONS

- Effluent with slurry and solids.
- Dewatering man-hole sewers.
- · De- silting.
- Storm/Flood water transfer.
- Drainage of sewage from the building basements, hotel industry, wastes water from factories.
- Drainage of sewage from industrial process factories. emptying of septic tanks, cesspits and sewage pump stations.
- Pumping surface and drainage water from garages and sprinkler systems.
- · Quick out installation
- · Cooling Jacket Arrangement,
- · Single phase pumps are provide with auto water
- · level control & Thermal Protection.

RANGE

• **HP** : UP To 200 HP

• **RPM** : 3000 / 1500 / 1000 RPM

Size : UP To 12"
 Head : Up to 90 Mtr.
 Capacity : Up to 3000 lpm

(In High speed pump), Up To 15,000 lpm (In Low Speed pump)

• **Stage** : One

• Solid Size : Up to 100 mm • Concentration : Up to 30%

MATERIAL OF CONSTRUCTION

Motor Body : CI/SS,Cooling Jacket : MS/ SS,Casing : CI/MS,

•Impeller : Cast Iron / SS,

Shaft : SS,Hardware : SS ,

•Oil Chamber : CI Quick Out •Coupling : CI / SS

•Strainer : SS with 6 or 10 mm

round holes,

Mechanical seal:

TC/TC or Silicon Carbide ,Bi Directional Twin Mechanical seal with various face combination Looking to the

Application.
Cable :

PVC Insulated Double Sheathed Copper Conductor flexible Cable.





POLDER PUMPS AND AGITATOR PUMP

APPLICATIONS

- Dam / Construction sites, Dewatering Mines,
- · Sea Water Pumping,Oil Mixed water,
- · Intake Wells / Sump Wells,
- · Canals, Turbine water,
- · River Beds, Ash mixed water,
- · Cement / Steel Plants,
- Thermal power Station.

OPERATING RANGE

H.P. : 3.0 HP TO 200.0 H.P.
Head : Up to 90 Mtrs.
Capacity : Up to 11,000 LPM,
RPM : 3000 / 1500,
Stage : One / Two,

• Concentration : Up to 10,000 PPM.









www.malharpumps.com

VERTICAL SUMP PUMP

FEATURES

Vertical Centrifugal process pump can be used in any installation and especially where the saving of space is an important factor or where liquid is difficult to lift because of nature like temp, corrosiveness etc These pump are designed for use where the liquid to be handled is of highly corrosive Nature or where non – adherence of product or zero metallic contamination is must

These pumps are equally ideal for continuous or intermittent service for handling Corrosive as well as ultra pure chemicals without fear of corrosion or contamination

High Temperature services:

Maximum working temperature is 110°C / 200°C.

Length:

Pump lengths available from 1' to 12' with flow rate up to 50M³/h or 120 meter head. Higher capacities and head available on request and even multistage pump can be also made.

Models:

Available in conventional or tailor-made configuration. Several models such as suction extension with float switch, duplex pumping station with float switch (auto on/off device) are also available.

APPLICATION

- These pumps are in extensive use in the fields of
- · Pollution Control.
- Filtration .
- Transferring Corrosive Chemicals.
- Slurries .
- Bio gas plants.
- Sewage.
- · Waste water treatment plant.
- Phosphoric Acid Plant. H,PO,H₂SIF_s, H2SO4, HF And .Their Mixtures.
- · Gas washing plant .
- Scrubbed liquids containing , F,Cl,SO2, Ammonia
- · Water treatment plant .
- Any types of acidic water lifting .
- M.S Vertical pump are used for transfer of sulphuric acid 98 %.
 OLUM, CLOTO, NEPTHA







"MPMD" SERIES

ABOUT MAGNETIC PUMP

SEAL LESS MAGNETIC DRIVE CHEMICAL PROCESS PUMP IN PP & PVDF CONSTRUCTION

Magnetic drive design eliminates the conventional method of shaft coupling. Hence the pump casing is fully sealed from drive end which gives away the use of conventional sealing system. There is no seal used and so no troublesome seal repairing and replacement, leakage or production lost. Impeller and drive magnets are permanent rare earth magnets. They prevent slippage and ensure that full motor horsepower is converted into pumping power. All Pumps are rated for continuous duty with class "E" Insulation. All pumps are Centrifugal Semi-Open Impeller Type pumps and need priming before start up. SS-316 Magnetic pumps are available upto 5 HP

APPLICATIONS & USER INDUSTRIES

Ideal for transfer of corrosive chemicals , plating chemicals , acids, dyes , solvents , toxic & fuming liquids , petrol , kerosene etc. Useful in chemical industries , pharmaceuticals and food processing industries. Electroplating , Galvanizing / Anodizing plants. Laboratory equipments and PCB palnts. Medical equipments and X-Ray film plants. Textile Dyeing houses. Liquid dispencing machines and Chemical Filtration equipments. For hazardous duty conditions with flame proof motors. High Efficiency due to permanent magnet power coupling.

ADVANTAGEOUS FEATURES

100% Leak Proof pumps due to magnetic drive arrangement. No shaft seal is used which automatically solves the problem of seal leakage and wear & tear. Friction free operation for reduced power consumption. High power permanent magnets ensure full power transfer and eliminates slippage. All pumping parts are Non-metallic, Which gives superior corrosion resistance, Simple and easy to operate, has Long life, is reliable and has trouble free operation.





RANGE

• Capacity : from 10 LPM

upto 750 LPM

• **Head** : upto 40 mtrs.

Material of Construction :

Poly Propylene Glass Filled , PVDF upto 110 Deg C & SS-316

Operating Temp :

PP upto 80 deg C , PVDF upto 110 deg C Special Pumps for high temperature upto 150°C and 250°C for SS-316

PUMP SPECIFICATIONS 2900 RPM

PUMP MODEL	INPUT/OUTP UT SIZE	Maximu m Capacity LPM	Maximum Head Mtrs.	Motor HP	Full Load Current	Phase	Specific Gravity Limit	Weight
MPMD-15	14x14 mm nozzle	15	2.5	0.10 hp	0.15 Amps	Single	1.1	3 kgs
MPMD-30	18x18 mm nozzle	30	4	0.16 hp	0.20 Amps	Single	1.1	3.5 kgs
MPMD-50	20x20 mm nozzle	50	5	0.25 hp	0.50 Amps	Single/Thre e	1.2	5 kgs
MPMD-85	26x26 mm nozzle	85	9	0.50 hp	1.00 Amps	Single/Thre e	1.2	8 kgs
MPMD- 125	26x26 mm nozzle	125	12	0.75 hp	1.25 Amps	Single/Thre e	1.3	10 kgs
MPMD- 170	1"x1" Bsp/Flanged	175	14	1.5 hp	1.70 Amps	Three	1.3	12 kgs
MPMD- 300	1½"x1½" Bsp/flanged	300	22	2 hp	3.5 Amps	Three	1.4	16 kgs
MPMD- 400	2"x1½" Flanged	400	14	3 hp	3.5 Amps	Three	1.3	
MPMD- 500	2"x1½" Flanged	500	30	3 hp	4.6 Amps	Three	1.3	
MPMD- 600	2½"x2"	620	32	5 hp	7.5 Amps	Three	1.3	



www.malharpumps.com



"MVGP" SERIES

APPLICATION

VERTICAL GLANDLESS PUMP

- Water treatment Plant
- Effluent Treatment
- Filter Press for dyes and chemicals
- Fertilizer Plants Thermal and atomic power plants
- Drugs & Pharmaceutical Industries
- Descaling of Tubes
- Scrubbing of corrosive gases like Cl₂, Br, I, SO₂, NH₃, F₂ Etc.
- Excellent for vacuum ejectors
- Transferring of concentrated HCL from road tankers
- Paper & Pulp industries
- Pickling in steel rolling mills

• Caustic soda plants :

Chlorinated brine, conc. HCL, H₂SO₄ etc. Other application are in metal refineries, pickling Installations, paper and fertilizer plants-in fact all chemical process industries.

• Phosphoric Acid Plants:

H₃PO₄, H₂SO₄, HF and their mixtures with or without solid (gypsum) up to 40% conc.

· Gas Washing Plants:

Scrubbed liquids containing F, CL, SO₂, Ammonia gases etc. With solids replace hast alloy.

· Rayon Plants:

Spin bath solution (H₂SO₄, ZNSO₄, NASO₄, etc.)

SALIENT FEATURES

- No mechanical seal, stuffing box and internal bearings is needed
- · No maintenance since the pump can even run dry indefinitely as there is no packing, bushes or internal Bearings.
- Reduction of downtime production losses in view of above features.
- All the wet-end parts are in solid molded construction to with stand corrosion and erosion.
- The impeller is semi-open type and used in our all-vertical pumps to suit both clear and polluted fluids.
- Pump mounted outside the suction tank and is not submerged type.
- Polypropylene is manufactured by solid injection molding process with high pressure hence.



RANGE

PP 50° TO 80 ° C PPH 90 ° TO 100 °C PVDF 100° TO 115°C

MATERIAL OF CONSTRUCTION

• CASING :

Top centerline discharge and integrated flanges, single piece, joint less casing formed out of Injection moulded polypropylene.

• IMPELLER:

Hydraulically balanced and accurately matched to casing profile, the semi open type impeller with practical shroud and glass finished smooth flow passage ensure high efficiency low NPSH performance Impeller made from compressor moulded U.H.M.W

• EXPLORER:

Made from U.H.M.W

• OVER FLOW BODY:

Heavy duty, one piece, joint less design made from compressor moulded U.H.M.W **SHAFT:**

The shaft is made from SS 316 protected by shaft sleeve of U.H.M.W

MODEL	HP X RPM	PUMP SIZE		HEAD IN METERS								
			6	10	12	15	20	25	30	35	40	LPM DIA
MVGP-25/1/2	1 X 2900	25 X 25	130	50	0	-	-	-	-	-	-	110 MM
MVGP-40/2/4	2 X 1450	50 X 50	75	-	-	-	-	-	-	DISCHARGE		150 MM
MVGP-40/2/2	2 X 2900	40 X 25	250	150	100	-	-	-	-	"	N	130 MM
MVGP-50/2/4	2 X 1450	50 X 40	266	183	-	-	-	-	-	LITRE		190 MM
MVGP-50/3/4	3 X 1450	50 X 40	400	300	200	0	-	-	-	PI	≣R	290 MM
MVGP-50/3/2	3 X 2900	50 X 40	480	415	350	325	200	0	-	MIN	UTE	140 MM
MVGP-50/5/2	5 X 2900	50 X 40	530	450	440	415	330	260	133	-	-	150 MM
MVGP-75/5/4	5 X 1450	75 X 65	-	500	430	400	160	-	-	-	-	200 MM
MVGP-75/10/2	10 X 2900	75 X 65	-	830	750	700	650	580	500	330	330	190 MM



www.malharpumps.com

VACUUM PUMP

OIL SEAL HIGH VACUUM PUMP

- Distillation / GLS Lamps
- Dehydration and filtration processes / freeze drying of foods.
- Exhausting Electronic Tubes / mercury Vapour Lamps and Tubes
- Vacuum metallurgy / Vacuum Sublimation
- Vacuum impregnation / Thin film coating
- · Refrigerator and Air con



WATERING VACUUM PUMP & TWO STAGE WATERRING VACUUM PUMP

APPLICATION

- Dehydration & filtration Processes
- Destillation, Evaporation & Drying
- Deodorization, Evacuation, Sterilizing,
- Coverying Venting & Sucking
- Moisture Extraction, Concentration
- Laboratory Usage / Priming Purpose
- Pilot Plants / Filteration Process / Drying



MONOBLOCK WATERING PUMP RANGE

• Capacity : 24M³/hr to 330M³/hr • Vacuum : 710 mm of Hg Power : 1hp - 15hp

• RPM : 1440/2900



• Capacity : 50M³/hr to 330M³/hr • Vacuum : 710 mm of Hg

• Power: 3 HP TO 50 HP

• RPM: 1440/2900





DIRECT DRIVE ROTARY HIGH VACUUM DOUBLE STAGE PUMP

- Gas charging in ACS and Refrigerators / Car AC Servicing
- Laboratories / Research & Development units
- High Vacuum systems / Scientific Equipments
- Food Processing Units / Printing and film Processing
- Air Sampling / Environmental Studies / Vacuum forming
- Electronic & Electrical Industries

RANGE

• **Capacity** : 50-500 lpm Power : 1/4" Hp to 1HP

• RPM : 1440/2900



OIL LUBRICATED ROTARY VANE VACUUM PUMP

These models are quite versatile and find their applications in **RANGE** Pharmaceutical & Chemical Industries for Distillation, • Capacity Free Air Displacement: 150 – 1500 lpm, Evacuation & Filtration and is suitable for host of other • Ultimate Vacuum MM OF Hg general Vacuum applications like Holding, Conveying, Glass • Motor Hp Range Blowing, Lamination, Labeling, Paper Feeding, Vacuum • RPM Forming, Blister Packing, Bottle Filling, Vacuum Sealing & Food Processing etc

: 0.5 hp - 5 hp



ROTARY VANE TYPE VACUUM-PRESSURE PUMP

These models are quite versatile and find their applications RANGE in Pharmaceutical & Chemical Industries for Distillation, • Capacity Free Air Displacement: 100 – 2000 lpm, Evacuation & Filtration, Paper feeding in Printing Machines • Ultimate Vacuum MM OF Hg : 650-700 and is suitable for host of other general Vacuum • Motor Hp Range Applications like Holding, Conveying, Glass Blowing, • RPM Labelling, Vacuum Forming, Blister Packing, Bottle Filling, Vacuum Sealing, Food Processing & Milking Machines etc.

: 0.25 hp – 7.5 hp

DIAPHRAGM VACUUM PUMP

- Oil free air and maintenance free operation as no lubrication is required. Practically Noiseless operation.
- Available with 24 v / 48 v DC or 110 v / 230 V AC Supply voltage.
- Available with Chemical resistant parts made from PP / PVC / SS.
- Available as Single Stage / Double stage / Double stage Parallel Operation pumps.
- · Standard Models are with Aluminum contact parts.







www.malharpumps.com

"VILM" SERIES

APPLICATION

VERTICAL MULTISTAGE IN-LINE CENTRIFUGAL PUMP

- Vertical multistage centrifugal pumps type MC are designed for a wide range of applications.
- Water supply systems.
- Water Circulation / Water Treatment Plant
- Hydro Pneumatic Systems / Condensate transfer.
- · Agriculture / Industrial Washing
- · Coolant Circulation.
- Boiler Feeding / Fire Fighting / Booster Applications.
- Ship Building / RO-DM Plants / Sprinkle irrigation.

MOTOR OPTION

• Standard pumps are fitted with motor adaptor suitable for mounting Vertical Flange Mounting V-1 frame Motor, Special motor adaptor can be provided to suite other specification. The pumps is coupled with a Electric motor, which is totally enclosed, fan cooled Squirrel cage motor. Single-phase Motors have a built thermal overload protection. Three phase motors should be protected by a suitable motor starter as per local regulations.

RANGE

• Range : Up To 4" Outlet Size

Maximum Head: 280 Meter
 Maximum Capacity: 90M³/hr

• Can Handle Liquids Up To 120°C

PUMP MODEL	MOTOR POWER	FLOW LPM	16	18	25	39	38	45	50	55
VILM 2-20	0.37/0.5	1	18	17	16	15	13	12	10	8
VILM 2-30	0.37/0.5	RPM	27	56	24	22	20	18	15	12
VILM 2-40	0.55/1	0 R	26	35	33	30	26	24	20	16
VILM 2-50	0.55/1	2900	45	43	40	37	33	30	24	20
VILM 2-60	0.75/1	AT 2	53	52	50	45	40	36	30	24
VILM 2-70	0.75/1		63	61	57	52	47	41	35	28
VILM 2-90	1.1/1.5	METER	80	78	73	67	67	54	45	37
VILM 2-110	1.1/1.5		98	95	89	82	73	64	54	44
VILM 2-130	1.5/2		116	114	106	98	89	78	65	52
VILM 2-150	1.5/2	N	134	130	123	112	100	90	73	60
VILM 2-180	2.2/3	AD	161	157	148	136	121	108	91	76
VILM 2-220	2.2/3	HE	198	192	180	165	148	130	110	90
VILM 2-260	3/4		232	228	214	198	179	158	130	110

PUMP MODEL	MOTOR POWE	FLOW LPM	25	33	50	66	83	100	116	133
VILM 4-20	0.37/0.5		19	18	17	15	13	10	8	6
VILM 4-30	0.55/1	RPM	28	27	26	24	20	18	13	10
VILM 4-40	0.75/1		38	36	34	32	27	24	19	13
VILM 4-50	1.1/1.5	2900	47	45	43	40	34	31	23	17
VILM 4-60	1.1/1.5	[2	56	54	52	48	41	37	28	20
VILM 4-70	1.5/2	AT	66	63	61	56	48	43	33	24
VILM 4-80	1.5/2	ER	74	72	70	64	55	50	38	27
VILM 4-100	2.2/3	METER	96	90	87	81	71	62	48	34
VILM 4-120	2.2/3	Z	114	108	104	95	85	75	58	41
VILM 4-140	3/4	Z	136	126	122	112	101	89	68	48
VILM 4-160	3/4	AD	152	144	140	129	115	101	78	55
VILM 4-190	4/5	HE	183	171	168	153	137	122	93	67
VILM 4-220	4/5		211	200	192	178	160	138	108	79







www.malharpumps.com

FLEXIBLE SHAFT DRIVEN PUMP

Flexible shaft pumps are mini centrifugal pumps of submerged type they are widely used for pumping and draining in building & construction sites, tunnels, water reservoir, for wastewater discharging in industry, irrigation on farmland and so on.

They are driven by Diesel and Gasoline engines & some mini type pumps can also use vibrator motor as their power.

They have the features that are convenient to operate, large flow quantity and high delivery lift.

OPERATING RANGE

Supplied Pump Connected with Flexible Shaft OF 5.5 Meters.

Pump Design for max head to 40 meters. Max discharge 1200 LPM.

Pump available with Motor or Engine. Suction Size 3" and Delivery Size 2.5"





Flexible Shaft Driven Pump can be widely used to handle Dirty water from shallow pit and is also useful to Civil Contractors and Industries to handle water.

VERTICAL / HORIZONTAL AXIAL FLOW PUMP

APPLICATIONS

- Flood Control
- Water Treatment
- Shipping
- Ground Water Development and Irrigation
- Cooling Water (power)
- Dewatering and Water Supply (mining)
- Agriculture

OPERATING RANGE

- Flows to 181700 m³/h (800 000 gpm)
- Heads to 11 m (35 ft)
- Speeds to 1770 rpm
- Sizes 200 mm (8 in) to 3.1 m (123 in)
- Settings to 8 m (25 ft)
- The VAF is a combination of vertical high efficiency & axial flow impeller pump.
 We have a complete range of this type of pumps which are suited for applications that require large quantities of flow with low head.





www.malharpumps.com

VERTICAL TURBINE PUMP / LINE SHAFT PUMP

- General water pumping/conveying used for various industries.
- Spray and Injection water in sugar Industry.
- Cooling tower Circulation.
- Irrigation and drainage for agriculture.
- Process and Cooling water pumps for power plants.
- Fire fighting. / Sprinkle Irrigation
- Tube well Irrigation / Open well Irrigation and River / canal Irrigation
- Urban water supply / Rural water supply
- Domestic water supply in high rise building and water fountain
- Raw & Threaded water services / Mine Dewatering.
- Fire Fighting Services.
- On line boosting / Oil / Petroleum Hondling Services.

OPERATING RANGE

Capacities : up to 20000M³/hr
 Head : up to 300 mtrs.

• **Bowl sizes** : from 100mm to 1600mm

Moc : CI/SS/ALLOY 20 ETC



FLOATING PUMP

These special type of pumps have been designed to float in rivers, lakes and sump where level of liquid is changing constantly and sometimes liquid requires positive or low suction. Following are the special features of the pumps.

- Can Take both axial and radial loads, specially designed to take thrust loads due to high currents in rivers.
- The centre of gravity is maintained in such a way that the pump will always be in position and even if some heavy logs/animals / external forces in the river try to change its position the pump tends to come to its original floating position when the external lateral force is removed.
- Very easy to maintain: High power/energy savings as compared to high suction pumps.
- Pump and floating platform can be made from M.S, PP or SS as per requirement.
- As floating pump can run in the water, such pumps are useful for simplifying the earth work and engineering construction of pumping station, thus reducing installation area and saving 30~40% of the total project cost.
- Can solve the flood resistance problem of those rivers and lakes which have large fluctuation of water levels.
- Can be supplied up to 200 meter head and 1000 M³/hr
- Floating pumps removes the need for any civil construction on the river banks.
- Floating pumps are not affected by the fluctuations of the water (tide) levels. Since the pump is always floating, it ensures that the impeller remains submerged. Pump is under water or has very low suction head due to floating platform in surface pump.
- Since these pumps are floating, the issue of depth of suction is ruled out.
- · Very useful when suction lift is very high.
- Very useful for slurry , hot water and for **mining application**.
- Always made as per customer's requirement and we use different type of pump and platform as per characteristics of liquid.





HORIZONTAL MIX FLOW PUMP

MF Type pumps are used in sugar industry. Sea water Desalination Plants, Power stations, steel plants and absorption plants in environmental engineering & etc. Handling of all types of clear non aggressive liquids, Turbid or slightly contaminated liquids, raw water, sewage water, sea water, low concentration cellulose suspension & etc.



OPERATING RANGE

• **Capacity** : up to 3500 M³/hr

up to 100°C (212°F)

Casing Pressure : up to 16kg/cm2Speed : up to 1750 rpm

• **Head** : up to 45 mtrs (145 feet)

• Pump size (delivery bore) :

: DN 200 mm to 450 mm

• Direction of rotation :

clockwise from drive end



www.malharpumps.com

VERTICAL BOREWELL SUBMERSIBLE PUMP

Creative engineers has been manufacturing & marketing "MALHAR" brand of vertical borewell submersible pumps suitable for bore size of 3", 4", 6", 8" 10 ", 12 " and 14"

FEATURES

MALHAR submersible pumps are vertical, multi stage, centrifugal pumps with motor at the bottom & pump at the top.

- The water enters at the bottom of the pump and flows upwards through many stages.
- The stainless steel bronze impellers rotate inside the diffusers with inherent guide vanes. The diffusers direct water leaving each impeller towards suction opening of the next impeller, such a flow through each stage of impeller and diffuser combination adds pressure at each stage and finally water under high pressure is discharged through outlet at the top.

APPLICATION

Agricultural, Industries, High rise Buildings, Fire Fighting, Sea water application. etc..



AGRICULTURE CENTRIFUGAL PUMP

FEATURES

- Agriculture.
- · Building services.
- · Aquaculture.
- · Salt water Lake.
- water transportation.

OPERATING RANGE

Centrifugal pumps in coupled version widely used in agricultural and industrial applications where head is low and discharge is high.

 Size : Up to 8" Flow : Up to 540 Head : Up to 25 meters





DOMESTIC SELF PRIMING PUMP

Domestic Monoblock Pumps are replacing centrifugal pumps at a number of places because of some of the inherent advantages, such as.

- Uni-casing, so no air lock problem.
- Balanced and rigged construction.
- No centrifugal switch.
- Less operational and maintenance cost.
- Self priming no need of foot valve
- Up to 2 hp
- Max head-10 Bar, Max fow 100 Lpm









www.malharpumps.com

"PPH" SERIES HORIZONTAL CENTRIFUGAL MULTISTAGE MONOBLOCK PUMP

APPLICATION

- Feed Pumps for R.O. System
- Pressure Boosting Systems
- Pressure Jet-Cleaning
- Water Distribution
- · Refrigerant Recycling
- Very Light and Non Aggressive
- · Chemicals Transfer.
- · Drip Irrigation System.





OPERATING RANGE

• Connections : 1" BSP Female Thread,

• Working Pressure Kg/Cm²: 1 to 7,

• Temp Range °C : -15 to 75,

Maximum Ambient Temperature : 50°C





PRESSURE SYSTEM

APPLICATION

Automatic water supply pump is an automatic water supply pressure system which is consisted of electric pump, pressure box, pressure switch and connection head. This system possesses the functions of keeping a certain pressure and adjusting the water level. It is very suitable for using on water tower's water supply or residential district's water supply where several households water supply are requested.





MVSS INLINE SUBMERSIBLE PUMP

Home/Booster system/RO plant/DM plant/Agricultural use

SALIENT FEATURES

- Fully stainless steel pump, rust resistant & robust. also with noryl Impeller
- · Compact design gives ease of handling..
- High quality double mechanical seal separated by oil
- Oil in the chamber is of food grade quality in compliance of the '
- FDA (Food Drug Administrator)
- Strong sheath made of Stainless steel protects the motor fully.
- Totally dry type, enamel wire wound motors.
- Motor cooling is achieved & ensured by the pumped fluid.
- Motor provided with extra long for single phase

OPERATING RANGE

• **Head** : up to 90 meters • **Capacity** : up to 15 M³/hr





www.malharpumps.com

"SPCF" SERIES SELF PRIMING CENTRIFUGAL PUMP

APPLICATION

- Creative engineers now introduces self priming cum centrifugal pump with closed and semi open impeller.
- We have made SS-304 or SS-316 chamber in round shape or in square shape .
- These chambers are interconnected with casings, casings have flap type or disc type non return valve (NRV) depend upon application. We use flap type NRV when liquid is dirty or containing some solid particles. We use disc type check valve when liquid is crystal clear.
- These NRVs hold liquid in the chamber and centrifugal pump works as self priming pump.
- All weted parts are made from SS-304 or SS-316 sheet only and chambers are tested with hydraulic test up to 10 bar . If more pressure is needed, than we test at 1.5 times the shutoff pressure. Thickness of sheet depends upon size and pressure of the system .
- These pumps are ideal for all applications where people do not want to use footvalve or have suction problem .
- Size of self priming chamber depend upon capacity and suction length .
- We also offer openable chamber so one can clean it very easily.
- This is required in sanitary application and in some sticky material application.
- All our CF series pumps are now available with such chamber in monoblock or bare version.
- All our mud pumps which is comparatively costly in SS castings are now offered in our new
- SPCF version with open or semi open impellers .

OPERATING RANGE

•Size : 12 MM TO 100MM

• **Head** : 03 METERS TO 76 METERES

• Capacity: UP TO 500 M³/HR





"MSP" SERIES SELF PRIMING CUM CENTRIFUGAL TYPE MUD PUMPS

APPLICATIONS

- Sewage and Effluent treatment plants.
- Low NPSH process circulation duty.
- Aboard ships as bilge, deck wash pump & engine cooling pump.
- Loading, Unloading and transfer of tricky liquids viz. oils, solvents, gas oils, minerals, oils, grease, petrol, seawater etc.

OPERATING RANGE

• Capacity : up to 350 M³/hr, • Head : Up to 60m

Suction Head: Up to 8 meters.Material : Cast Iron & Bronze,

Solids : Up to 41 mm dia.
Viscocity : Up to 100mm²/sec.













www.malharpumps.com

"HT" SERIES MANUAL HYDRAULIC TEST PUMP

PRODUCT FEATURES

Manual Hydro Test Pumps are portable pumps and can be easily handled by one man. The pump unit mounted on fabricated M.S. Pail, which stores liquid for testing, as well as provide self base for testing. In this type of pump, separate foundation is not required. Manual Hydro Test Pumps are available with CI / MS / GM / SS Body, MS Fabricated Pail having water filling capacity 9 , 12 or 22 liters , SS Piston , CI /MS Handle SS Check Valve, Brass Pressure Release Cock , 4" Dial Pressure Gauge and 1.5 meters pressure Hose with end connections .



APPLICATIONS FOR HYDRAULIC TESTING

- Boilers , Pressure Vessels, C.I. Mains, Castings, Gas Cylinders
- Parts Subjected to Hydraulic Pressure Standard Accessories
- M.S. Fabricted Pail, Brass Foot Valve
- G.M / S.S Check Valve
- Brass Pressure Release Cock
- Pressure Hose With Attachments
- Pressure Gauge
- For Testing Up to 705 Kg/Cm² (10,000 PS.I.).



"MHT" SERIES MOTORISED HYDRAULIC TEST PUMP

PRODUCT FEATURES

- Electric Motorised driven system
- Totally Enclosed drive Mechanism
- Heavy duty precision gear box
- Large Air Chamber
- Self Oiling system & quick action Relief valve
- Totally Dependable, Reliable and Efficient performance.

PERFORMANCE RANGE

• Test Pressure : Up to 1000 Kg/Cm²,

Water Flow Capacity: up to 150 LPH,

• **Motor** : Up to 7.5 hp







AIR DRIVEN HYDROTEST PUMP

- Reliable, Easy to Maintain, compact and robust.
- No heat, flame or spark risk.
- Infinitely variable output pressure and flow capability.
- Air driven models do not require electrical connection, easy to apply automatic controls.
- Wide range of models and controls and options.
- Seals system designed for long working life, no airline lubricated required.
- Wide range of standard and customized liquid pump systems.







Range: Up to 10,000 Bar



www.malharpumps.com

FUEL TRANSFER PRODUCT





1" & 1.5" Diaphragm meters with Reset arrangement



Digital oval gear meter up to 2" size



Mechanical oval gear meter up to 4" size



Oval gear meter with pulse Output



Aluminium Digital turbine meter up to 1.5" size



PP Digital turbine meter up to 1" size



Piston type meter (Highly accurate)



Flow sensor in PP/PVDF material



Oval gear sensor & meter in stainless steel up to 8" size



Veedor meter for tanker



Mini Turbine meter

FUEL TRANSFER NOZZLES

Other manual and automatic fuel nozzle in metal and plastic material. for 3/4" to 1.5" size













www.malharpumps.com

FUEL TRANSFER SYSTEMS

AC/DC Fuel transfer system with pump, pipe, meter & nozzle

Fuel measuring system:

These system are ideal for remote area. Pumps are AC or DC powerd. Pumps are fitted with mechanical & Digital meter, suction pipe, Delivery pipe and filling nozzel. System are also available with automatic valve and digital display board.

• Max Flow : 60 LPM • Max Head : 10 MTR

• Power supply: 12 volt DC/ 24 volt DC/ 220 volt AC



AC/DC Fuel transfer system with Automatic switch

FUEL TRANSFER PUMP



12/24 volt DC Diesel /oil kerosene Transfer pump (40 lpm)



12/24 volt DC Diesel /oil kerosene Transfer pump (70 lpm)



PP Diaphragm AC/DC pump for Adblue liquid



230 volt AC, Vane pump for Diesel/oil/kerosene (60 lpm)



Flame Proof DC Barrel pump



Barrel pump with meter & nozzle (AC)



DC pump with meter

Male Adaptor

Hose Shank



CMRI certified FLP barrel pump (vane type)

FUEL TRANSFER SPARES





Part A Part B
Male Adaptor Female Coupler
Female Thread male Thread



Part F Male Adapto Male Thread



Part C Female coupler Hose shank



Part D

bler Female coupler

k Female Thread



Dust Caps For Use With Adaptors



Dust Plugs For Use s With Coupler



www.malharpumps.com

SS/PP/ALU/ VERTICAL CENTRIFUGAL MOTORISED BARREL PUMP

MODEL MBSS-1

Outer Pipe Dia meter : Ø40 mm
Outlet Size : 20 mm (3/4")
Power : 0.88 kw
Speed : 10000 RPM,
Voltage : 220v, 50 Hz

MOC : Aluminium / PP / SS-316 / PTFE

• Shaft : MS / Alloy-20 / SS

HEAD IN MTRS	0	5	10	15	20	23
CAPACITY IN LPM	43	31	26	16	3	SHUT OFF
AMPERE	2.8	2.8	2.5	2.5	2.2	2.0

Flame proof version Available on request.







GEAR/SCREW TYPE BARREL PUMP

APPLICATIONS

To Transfer Highly Viscous Materials such as Petroleum Jelly, **()** Adhesives, Creams, Pastes from Barrels & Liquid Glucose.

MOC	SS
MAX FLOW	UP TO 100 LTR/MIN
HEAD - M	60
LENGTH/DIA-MM	1000/42-52
ROTOR	SS
STATOR	VITON/HIGH NITRILE/EPDM/NEOPRENE
POWER	440V, 1/1.5/3HP (1 PH ON REQUEST)
DUTY CYCLE	CONTINUOUS



CI/SS DIAPHRAGM TYPE BARREL PUMP

- Made from Cast Iron / ss as per customer's requirement.
- Work in any position Vertical / Horizontal Upside down
- Very Easy Installation
- Made from 4 parts only
- Liquid of any viscosity can be used
- Diaphragm is of PTFE Material
- · Capacity: Per Rotation 150 ml



PUMP MODEL	HDB CI-1	HDB SS-1
CAPACITY	16 LPM	16 LPM
INLET X OUTLET SIZES	1" X 1"	1" X 1"
MATERIAL OF CONSTRUCTION	CAST IRON CONSTRUCTION	SS CONSTRUCTION







STAINLESS-STEEL PNEUMATIC OPERATED FORCE TYPE BARREL PUMP

- Stainless Steel Pneumatic Transfer Pump for Food syrups, Ketchup, Flammable Media,
- Chemicals, Paint, Liquid Media with Fillers, Fuel
- Flow rate 70 liter per minute
- MOC SS 316
- Inlet diameter 40
- Outlet diameter 25 mm
- Air Hose diameter 8 mm
- Safety Valve Pressure 0.03 Mpa
- Air Pressure 0.1 Mpa
- Length of the Pump 1.12 meter
- Length of the tube 1 meter
- · Head 15 meter
- · Weight 6 kg
- Filter Gauge supplied as free accessories

Capable of pumping and discharging water, oil and bottom sludge. And also any explosive material can be sucked when the pump is properly grounded.

Air Pressure (Kg/cm²)	2.9	2.1	2.5
Head in Meter	0	10	15
Flow (LPM)	153	64	34

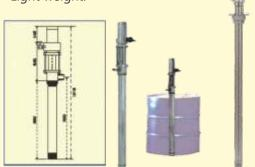


PNEUMATIC OPERATED BARREL PUMP (DRUM PUMP) (RECIPROCATING)

"MALHAR" Barrel pumps works in reciprocating action. Barrel pump is useful for safe and efficient handling of highly corrosive chemicals, solvents, acids, petroleum products diesel oil, and fuel oils, plating solution, toxic chemicals etc. It eliminates danger of spillage explosion hazards. Construction of MALHAR Pump is such that operating compressed air never gets in contact with pumped liquid. The pump can be directly inserted in to the barrel threading provide on the pump adapter. It sucks the liquid from the bottom and hence less chances of leftover material. It does not have any type of motor and hence virtually zero maintenance.

APPLICATIONS

- MALHAR pump operates on compressed air of 4 to 6 kg/ cm²
- · Adjustable flow rate.
- Self-priming
- · Easy to lubricate.
- · Easy to maintain
- · Light weight.



TECHNICAL DATA										
CAPACITY	40 LPM									
HEAD	15 MTRS									
OPERATING PRESSURE	3 to 6 Kg/Cm ²									
MATERIAL OF CONSTRUCTION	S.S.304/316									
DISCHARGE	1 INCH									
TEMPERATURE	120°C									

www.malharpumps.com

DIAPHRAGM HAND PUMP

One of the most popular applications of diaphragm hand pump is as barrel pump, for emptying drums, barrels and carboys. It can handle all types of liquids, such as clear liquids, liquids containing solids, latexes (shear sensitive liquids/ thyrotrophic liquids), slurries, corrosive liquids. It is ideal for handling of inflammable liquids, such as solvents, as its operation is without friction, and hence is suitable for flame-proof plant conditions. It is self-priming and requires no special mounting. Just dip suction tube in the barrel and apply handle. It can suck out the last drops of liquid from drum. 1" or 1.5" pump is recommended for this duty. It is a low cost substitute for motorized barrel pumps such as Lutz, Graco, etc. It can empty a 55 gallon (200 ltr) drum in 8 minutes (1" pump) or 4 minutes (1.5" pump). Depending on the application, these pumps are available in different materials of construction (MOC).





Typical Applications of Different Size:

- 1" Drum unloading, High head transfer, Re-packing, small capacity applications, diesel & petroleum product handling. For Diesel, oils, LDO, Fo, Kerosene our model in size 1" in cast iron with Nitrile Rubber parts is suitable. For Solvents our model in size 1" in CI/SS with EPDM/VITON Rubber parts is suitable. For Acid & Alkalis our model in size 1" PP with Neoprene Rubber parts is suitable
- 1.5" Tanker unloading, Low Head transfer, High Capacity Transfer
- 2" Very High capacity transfer at free discharge (no head), Effluent handling, Mud water, Construction sites, Manhole cleaning, Agriculture etc.

INDIA MARK II HAND PUMP & OTHERS

India Mark II Hand pump is the largest selling hand pump in the word and is used in many countries of the world as the backbone of their community water supply. It is suitable for a depth of up to 50 Meters.

The following components are available:

- 1. Connecting Rods
- 2. Riser Pipes
- 3. Cylinder Assembly with all components

The Entire above ground components are strong and study. India Mark II Pump works on the positive displacement principle, hence the discharge remains constant irrespective or the depth of bore. India Mark II Hand pumps are available in different weight variants. It is available with either color or zinc coating.

other type of Hand pump available



www.malharpumps.com

TYPE HAND OPERATED BARREL PUMP



Cast iron
Hand operated
Barrel pump



PP (Plastic) Hand Operated Barrel Pump



SS-316/SS-304 Hand Operated Barrel pump



Aluminium
Hand Operated
Barrel pump



PTFE
Hand Operated
Barrel Pump



Piston type PP Barrel pump



Piston type SS Barrel pump



Siphon type hand Operated pump



Lever Action
PP barrel pump



Lever Action Aluminium & Plastic Hand Operated pump











www.malharpumps.com

DC PUMP / SOLAR PUMP

- These pumps are dc pumps and special made where AC power is not available.
- One can run these pumps on car/truck battery or even on solar power.
- DC motors are of 3000/1450 RPM and are of PMDC or BLDC type so efficiency is high and maintenance is very less.
- All pumps are fitted with mechanical seal and we offer pumps with various material of construction.
- Bigger pumps can be made as per customer's requirements.
- Pumps will be of self priming, centrifugal and gear type, piston type etc and can be used for any type of liquids like diesel, petrol, oil, water, salt water, hot water etc.

TECHNOLOGY

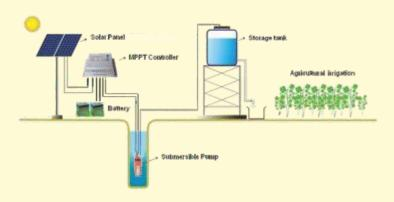
- The sun rays on solar panel generate DC power , same power can be used by two way
 - 1) we can use DC pumps and connect it directly OR
 - 2) we use solar controller which will convert
- DC power in to AC power and run AC pump
- An array of solar panels connected in series and parallel configuration generates the power and voltage required for the VFD (Variable Frequency Drive) Controller to drive the motor.
- The DC to AC frequency converter in the solar drive converts the DC voltage input to the drive to variable 3-phase AC voltage and frequency.

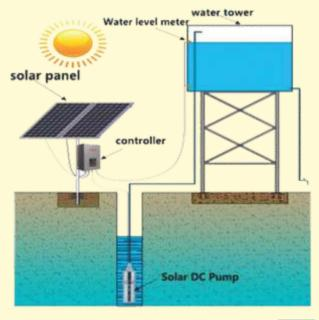
SALIENT FEATURES

- Can be used for any kind of Motor or pump loads ranging from 1 HP to 100 HP.
- Uses MPPT (Maximum Power Point Tracking) to deliver energy at various solar energy levels.
- System can be used for existing pumps and motors and hence no replacement of new loads.
- Water pumped even in morning, evening and in cloudy weather at low speed flow for over 12 hours per day when we connect it with battery.
- Long term, environment friendly, economic solution with proven technology.

FOLLOWING PROTECTION ARE INBULT IN THE VFD CONTROLLER

- Panel Reverse Polarity, Short Circuit
- Over Load
- Over Voltage
- Multiple pumps can be connected to single controller
- · DC Power meter included







malhar pumps M

www.malharpumps.com

DC PUMP / SOLAR PUMP

We are making DC pumps for various application as per customer's requirement

• Motor type : PMDC / BLDC as per customer

Voltage Range : 12 volt to 380 volts DCPump type : Centrifugal, Self priming

• HP : up to 20 HP









Monoblock & coupled are available





for 50 watts to 300 watts DC diaphram pumps for solar and other application



BLDC pump for milk Application



BLDC Centrifugal pump



DC Bildge Pump

MINI SOLAR SUBMERSIBLE PUMP

APPLICATION

- Drinking water project
- Replacement of hand pump
- Domestic



100 % MADE IN INDIA

- Drinking water project
- Real DC powered solar submersible pump

• Max OD : 92 mm • Out let size : 10 mm

- Operated 12 volt DC
- Directly on solar panel or even on small battery

SDCS-50

	DC 12 V SUBMERSIBLE PUMP													
HEAD IN (METERS) 0 5 10 15 20 25 30 35 40 45 50 55 58														
AMPERE	2	2	3	3	3	3	3	3	3	3	3	3	0	
FLOW IN (LPM)	3.15	2.62	2.33	2	1.87	1.75	1.6	1.44	1.33	1.27	1.18	1.07	0	



www.malharpumps.com

HPP-HIGH PRESSURE REGENERATIVE PUMP

We are making DC pumps for various application as per customer's requirement

- Idle for pressure booster application
- Very useful for small RO/SODA plant (Replacement of rotary vane pump)
- Excellent for drinking water application as all parts are of brass (100 % hygiene)
- Curing at constriction site
- Max suction lift 8 mtr
- · Very silent, no need of foot valve
- Doubled 'Z' sealed precision ball bearings
- TEFC motor

• Size: L X W X H: 450 X 275 X 325 mm

Weight: APPROX 14 KGPacking: Thermocol box





HEAD IN METER	10	20	30	40	50	60	70	80	90	100	110
CAPACITY LPM	32	30	28	22	20	19	16	14	12	8	0

"SCF" SERIES STAINLESS STEEL CENTRIFUGAL PUMP (CASTING)

APPLICATION

- High Efficiency and High Discharge rate at less power Consumption.
- Casing and Impeller are made of SS 316
- Anticorrosive stainless steel shaft.
- Impeller is dynamically balanced for low noise and longer bearing life.
- Long life due to replaceable wearing parts.
- · Easy spares availability
- Suction lift up to 8 meters.
- Extremely simple in construction , Easy Maintenance and Easy gland packing replacement.
- Available in various pipe sizes.
- Sealing arrangement with mechanical seal is standard supply, gland packing arrangement available on request.
- Mechanical seal with Carbon Ceramic with S.S. Spring.
- Gland Packing (if fitted with) PTFE.
- SCFZ Series suitable for B5 TYPE IEC Motors.
- All models are available in 60 Hz on request.

RANGE

Pressure : Up to 2.5 Kg/Cm²,
 Discharge : 100 lpm to 600 lpm,

Pipe Size : 25 x 25 mm to 50 x 50 mm,

Power Rating : 0.5 hp to 3 hp





	PUMP PERFORMANCE TABLE														
MODEL	PIPE SIZE	SPEE D (rpm)	MOT RAT		DUTY POINT HEAD	т									
		,	KW	HP	(M)	5	10	15	20	25					
SCF-51	25 X 25	2800	0.75	1.5	22	160	140	135	125	90					
SCF-61	40 X 25	2800	1.10	1.5	18	300	250	160	80	-					
SCF-71	40 X 40	2800	1.5	2	18	240	200	180	130	-					
SCF-72	50 X 50	2800	1.5	2	15	300	260	220	-	-					
SCF-81	40 X 40	2800	2.20	3	25	340	280	250	240	210					
SCF-82	50 X 50	2800	2.20	3	20	520	490	410	330	-					



www.malharpumps.com

PORTABLE AND FIX TYPE ULTRA SONIC FLOW METER

The TUF - 2000H Handled Clamp-on Ultrasonic flow meter is of the most powerful flow meters available for liquid measurement Utilization of our proprietary Ultrasonic Transit-Time measurement and signal quality tracking technologies allow accurate flow measurement of the liquid flow rate from outside of a pipe.

The TUF - 2000H flow meters carefully designed so that it is very compact and easy to use. A user can use one hand to hold as well as operate the flow meter main unit. The user interface is self explanatory and very easy to follw. Besides, the unique clamp on fixture design makes he non-intrusive nature of the clamp on technique, there is no pressure drop no moving parts, no leaks and no contamination.

Range: DN 15 MM-DN 4500 MM

APPLICATION

- The TUF-2000H Flow meter is ideal for flow surveys and closed pipe applications where non-invasive measurement of liquids is required. Benefited from our advanced digital signal processing technology, the handled flow meter works reliably in both clean and opaque liquid flow. Examples of applications include:
- Power plants (nuclear power plants, thermal & hydropower plants) heat energy boiler feed water.
- Energy consumption supervision and water conservation management.
- Metallurgy and mining application (e.g acid recovery)
- Marine operation and maintenance, pulp and paper.
- Pipeline leak detection, inspection, tracking and collection.
- Water, including hot water, chilled water, city water, sea water etc.
- Sewage and drainage water with small particle quontity.
- Oil, including crude oil, lubricating oil, diesel oil, fuel oil, etc
- Chemicals, including alcohol, acids, etc, solvents, Beverage and food processes.
- HVAC hot and cool water, water / glycol solutions, water and waste treatment.



ORIFICE PLATE FLOW METER

Orifice plate is used for flow rate measuring in pipe systems. With orifice plate, pressure drop is created. Based on the magnitude of pressure drop, flow rate can be calculated. Orifice plate calculator can be used for both liquids and gases. Fluid is considered as in-compressible, so density (rho) and temperature (T) are constant through tube. Also, gas is considered as ideal.

Suitable for liquids, gases and steam applications in line sizes from Dn15 to Dn200 and at pressures up to 100 bar, it combines all the major components needed for an orifice plate installation in one assembly. This eliminates the need for users to design, source and install a separate manifold, transmitter and impulse piping, typically cutting the cost of installation and commissioning.



High pressure lens orifice plate (Component)




All-in-one type orifice flowmeter (Finished Product)



Standard orifice plate (Component)



Semi-finished Product



Ring-type orifice plate (component)



Eccentric Orifice plate



Round seg metal orifice plate (Component)



Semi-finished product



www.malharpumps.com

ELECTROMAGNETIC FLOW METER MAGFLOW 6410 & 6420 (FULL BORE TYPE)

"TORQUR" make series 6400 (Full Bore Type) are new range of Bipolar Pulsed DC Full Bore type Electromagnetic flow meters. It is suitable for pipes with nominal diameters of DN 10 to DN 600. They are based on faraday's law of Electromagnetic Induction. The series 6400 meters features flanged construction and is available with choice of liner and electrode materials. Series 6400 has excellent accuracy and flow range ability. The meter is suitable for use on wide range of corrosive and aggressive range of conductive liquids.

Available for pipe sizes Range: DN 10 to 3000

APPLICATION

- Water Supply Networks, Chemical, Petrochemical and Process Industries (Only Conductive Liquids)
- Pharmaceutical Industries / Paper and pulp Industries / Fertilizer Industries / Beverage Industries
- Waste Water management , Sugar, Food, Drug and Beverages Industries
- Effluent Treatment Plants, Aluminum, Steel, Mining and Dredging Industries

SPECIFICATION

Material

Electrode

Coil Housing

Power supply

Power consumption

Communication port (Optional)

Transmitter

Accuracy

Liner

• Suitable for pipe sizes : DN 10 to DN 2000

• Media Conductivity (Min) : 10 us / cm (Consult factory for 5 us/cm)

• Media Pressure : PN 40 up to DN 80, PN 16 upto DN 200

& PN 10 up to DN 600

• Media Temperature (PTFE) : 0"-180c with remote transmitter

0"-120c with integral transmitter 0"-90c max for other Liners

: SS 316 (Non - Magnetic)

: PTFE / Neoprene / Polyurethane

: SS / Hostelloy C / Ta / Ti / PL

• End Connection / Flanges : Carbon steel / SS 304 / SS 316 / SS 316L

: Carbon steel / SS, Epoxy painted

: Cast aluminum (Lm6), Epoxy painted

: 110 / 240 V AC + 15 % 50 Hz

: 20 VA

: 500

• **Analog Output** : 4-20 mA / DC / 0-20 mA DC

: RS -23 / RS - 485 MODBUS RTU protocol

• Response time : 5 second • Flow velocity Range : 0.3 to 10 m/s

• Ingresss Protection : IP - 65 (IP 68 on request)

• **LED Display** : 4 Digit Indication for flo

: 4 Digit Indication for flow rate and 8 digit indication for Totaliser programming from keyboard for engineering unit

: 0.5 % of measured value (calibrated) at

eference conditions

• Accuracy : 2 % of span

• For flow Between 0 to 100 % : Refer Error Diagram

Reference Conditions

Load Resistance

Power Supply : NominalAmbient Temperature : 25 + 2c

• **Repeatability** : + 0.2% of span

Effect of Ambient Temperature
 Effect of power supply
 Less then 0.2% per 10c
 Less then 0.1% per

• 10% Voltage Variation

Effect of Load Resistance Less than 0.1% of span











www.malharpumps.com

GAS TURBINE FLOW METER

"TORQUE" Make Gas turbine flow meter (flow transducer) is a high accuracy flow sensor. It can be widely used in the fields of are, natural gas and other gas to be measured. Several output and display methods can be selected.

Available for pipe sizes Range: DN 15-DN 1000 MM

APPLICATION

The standard turbine meter is suitable for custody transfer gas measurement of all non-corrosive gases such as natural gas, propane, butane, air, nitrogen, hydrogen, etc. for low and high operating pressures. Special constructions can be supplied for use under extreme condition like high temperatures or corrosive gases. We can modify to perform as a master meter or transfer master meter.



MASS FLOW METER

A mass flow meter, also known as an inertial flow meter is a device that measures mass flow rate of a fluid trovelling through a tube. The mass flow rate is the mass of the fluid traveling past a fixed point per unit time. The mass flow meter does not measure the volume per unit time (e.g., cubic meters per second) passing through the device; it measures the mass per unit time (e.g., kilograms per second) flowing through the device. Volumetric flow rate is the mass flow rate divided by the fluid density. If the density is constant, then the relationship is simple. If the fluid has varying density, then the relationship is not simple. The density of the fluid may change with temperature, pressure, or composition, for example. The fluid may also be a combination of phases such as a fluid with entrained bubbles. Actual density can be determined due to dependency of sound velocity on the controlled liquid concentration.

Measuring Range: 0-150 T/H, Accuracy: +0.20 %

APPLICATION

Oil / Petrol / Diesel & All Liquids Where High Accuracy is required



VORTEX FLOW METER

A Columnar object is inserted into the fluid. Regular eddies occur alternately on both side of the columnar object. This kind of eddy is called as Kaman vortex. The occurrence frequency is proportional to the flow velocity of liquid, so the vortex frequency is detected by piezoelectric sensor, and the flow rate of fluid may be calculated through the sensor.

APPLICATION

- Liquid
- Gas
- Steam





www.malharpumps.com


"TEP" WATER METER

DOMESTIC WATER METER SINGLE JET CALSS 15 MM (1/2" 3/4")

• Complies with class A & B of IS-770/94 also ISO & EEC

CONSTRUCTION

- Highly sensitive to low flow rates and very accurate over its entire flow range.
- Having low loss of head which allows water to reach upper floors.
- Sealed against tampering.
- Totaliser leakproof, totally dry.
- Self lubricating gears and bearings.
- An inferential, single jet, super dry straight reading type, hermetically sealed water meter with magnetic drive.



DOMESTIC WATER METER MULTI JET CALSS B 15 MM-40 MM (1/2" 1 1/2")

· Conforms to ISO - 4064, Class B.

CONSTRUCTION

- Highly sensitive to low flow rates and very accurate over its entire flow range.
- · Low head loss.
- Vacuum Sealed, leak proof and try Totaliser.
- Self lubricating gears.
- · Long maintenance free working life.

CONSTRUCTION

- Remote reading facility/pulse output available on request.
- Hot Version available up 90°c
- An inferential, Multijet, dry type weter with magnetic drive and vacuum sealed register.

on request.

WALTMAN WATER METER 50 MM - 500 MM (2" 20")

•Conforms to ISO - 4064, Class B.

APPLICATION

Water Distribution Network industrial Commercial water supply

APPLICATION

- Hot water meters (<90°c)
- Pulse output water meters.
- · Water meter with EEC Mark
- Water meter suitable for ETP/Dirty water.
- Dirt Box (50 mm to 500 mm)

APPLICATION

- Leak proof and sealed totaliser.
- Magnetic drive.
- Repairable without interrupting water supply.
- Removable mechanism ensures easy maintenance.
- •Totaliser protected by metallic cover.
- Reliable sensitive metrology and low pressure loss.



A removable mechanism type Woltmann water meter with magnetic drive and vacuum s ealed register.



www.malharpumps.com

"AODD" SERIES

AIR OPERATED DOUBLE DIAPHRAGM PUMPS

 ABRASIVES : Clay slip, Titanium dioxide, frit, Mill scale.

 ALCOHOLS ACIDS : All mineral and organic acids.

 CEMENT : Cement, Mortar.

 COSMETICS : Creams, Emuksions, Detergents.

 CERAMICS : Slip glazes, Clay.

 DRILLING : Mud, grout, Lubricants.

 DRINKS : Soft drinks, spirits, beer, wine milk.

 EXPLOSIVES : Suspensions of Gun powder explosive, etc. INKS & DYES : Printing inks, driers, dyes, sixes and solvents. FOODS

: Liquid and semi-solid foods, Flavourings.

• OILS : Petrol, Diesel, Hydraulic and cutting oils, lube oils,

animal and vegetables oils and greases.

PULPS : Paper, wood sizes bleaches

 RESINS : Natural and synthetics, water and solvent based,

Monomeric and polymeric plastics.

 SLUDGE & WASTE : Sewage, effluents, coal and lime slurry.

: Aromatic and allphatics, ketones, aldehydes, esters SOLVENTS

and chlorinated hydrocarbons, de-icing fluids.

 WATER : All types.

 TIMBER PRESERVATIVES : Creosote, turpentine, copper, napthenate.

 PAINT : Emulsions, Latexes, Pigments, solvent, resins, thinners,

 PHARMACEUTICALS : Liquids, Creams and Compounds.

 PLATING : Aggressive acids, salts, sludge and effluents.

 RUBBER : Natural and synthetic.

ADVANTAGES OF AODD PUMP

- No Seal, No Leakage
- Self Priming, No need of foot valve
- Variable flow with pump.
- Can be submerged.
- Less stock of spare to be maintain.
- · No Skilled person is needed to operate and repair pump.
- · Light weight, handy in use.
- No rotation, no wear & tear, hence low maintenance.
- No Charging.
- Pump can run dry.
- Stops automaticlly on closing of discharge valve.
- Can handle 2 to 10 mm sized solid particles.
- Also can be used upto accuracy 3 to 5%
- · No Motor, No fire.

In short very simple and versatile pump.

OPERATION PRINCIPLE

- Dry air is given as input to air valve.
- · Air will push both diaphragm alternatively.
- · Four ball valves will act as NRV for suction and delivery.
- · As per liquid compatibility MOC of diaphragm, Valve and wet part selected.

Model	Max Solid Size in MM	Suc* Dis BSP	Flow Range in LPM
AODD 15	2.5	0.5"	0-25
AODD 25	3.4	1"	0-59
AODD 40	5	1.5"	0-137
AODD 50	6.5	2"	0-295
AODD 80	10	3"	0-440





www.malharpumps.com

COOLANT PUMPS

"PHULSONS" range of immiscible pumps has been designed especially for filtering systems in the machine tool industry. The low-pressure pumps are available in different flow variants and come with a choice of bottom suction or top suction from the volute.

The compact coolant pumps efficiently transport liquid containing chips, fibers and abrasive particles on to the filtering unit. Semi open impellers allow the passing of chips up to 10 mm, making the pumps ideal for removing liquid from any machining process- like boring and milling to grinding.

FEATURES

- Available in very wide range.
- High flexibility of Design.
- Availability in any type of material like CI, SS-316, SS-304
- Bronze, Alloy-20 Etc.
- Balanced Shaft & Rotor with excellent grade stamping & wire so highly efficient motor
- Totally Noiseless Operation.
- Available in any length and for any Liquid.
- Extruded powder coated motor body (up to 1 hp)
- No shaft seal (100% Maintenance free)
- Semi Open Impellers (Ensure free passage of solids and chips)
- Large stock, Earliest Delivery.

HIGH - QUALITY MATERIALS

Carefully chosen materials ensure trouble free operation and long life. The top of the pump is made of cast iron, while the impeller is available in composite Bronze/aluminum/engineering plastic are used in pumps with flow up to 1000 L/min. In the bigger pumps with higher flow, impellers are made of bronze to ensure perfect resistance to abrasive materials like metal chips. As the pumped liquid will always contain oil there no risk of corrosion.

HIGH - QUALITY MATERIALS

In addition to the range for filtering systems, we offer a wide range of pumps for the cooling and cleaning of tools inside the machine. This allows our customers the benefit of convenience and time –saving one stop shopping.













TYPE OF COOLANT PUMPS

- Standard Coolant pumps.
- Coolant pumps with DC motor.
- Coolant pumps with flame proof motor.
- Coolant pumps with "C E" and "UL" Mark Motor
- Custom built coolant pumps for different lengths.
- Very high discharged pump.
- Very high head pump / High pressure pump.
- Pumps in special material like stainless steel, bronze, PP, alloy 20 etc.
- Multistage Coolant pumps.
- Coolant pump without stem.
- Coolant pump for oil (gear type).
- Submersible Coolant pumps.



COOLANT PUMPS RANGE

- Max discharge up to 1000 LPM.
- Max pressure up to 21 bar.
- Max length up to 1500 mm.
- Max HP up to 20 HP.
- Max outlet size up to 4"
- Max temp up to 240° C.
- Max size of chips up to 15 mm.
- Material or construction
 - CI / SS Alloy 20 / PP /bronze etc.

Turning	Grinding	Granite
Boring	Filtration	Fountains
Drilling	Circulation	Washing
Milling	Printing	Heat treatment
Cutting	Conveyor	Oil Transfer
Sawing	Cooling	

CUSTOM BUILT COOLANT PUMP



SPECIAL CUSTOM-BUILT / IMPORTED PUMPS



Hydraulic/Pneumatic Operated submersible pump



Lined pump/Ni-Hard Pump for Abrasive slurry



Twin Screw pump for iscous matrial in food industies



Sine pump For food industry



Coal-tar / molasses Transfer pump



SS magnetic Driven pump



Vibration submersible pump



Dosing pump



Mini Dosing pump



Pneumatic operated mud pump



Spares for pumps



Flame proof and Special Features motors



Grouting pump



Peristaltic pump



Tube pump



Rotary vane pump



Root blower



Molten Metal and Sulphur (High temp. Liquid)



Pump with self priming chamber

ACCESSORIES AVAILABLE WITH PUMP



Temp/Pressure/Transmitter level



Temp/Pressure/Transmitter level



Level switch



Radar Level Transmitter



Special Sound Proof Canopy



Starter & Control Panels



FLP Starters and Control Panels



Different type of valves



SS Flexible Pipes and Hoses.





TECHNICAL INFORMATION

SR.NO.	LIQUID NAME	ABSOLUTE VISCOSITY IN CP
1.	Butter	45
2.	Condensed milk	40-80
3.	Cream	55
4.	Milk	2
5.	Cheese	6500
6.	Yoghurt	152
7.	Chocolate syrup	10000-25000
8.	Corn syrup	12000
9.	Castor oil	580
10.	Coconut oil	55
11.	Detergents	1470
12.	Toothpaste	100000-700000
13.	Molasses	1400-13000
14.	Juice concentrate	630
15.	Tomato ketchup	50000-100000
16.	Auto lube oil SAE 90	320
17.	Auto lube oil SAE 40	200
18.	Glycerin 100%	648
19.	Kerosene	3
20.	Metallic auto paint	200
21.	Ethylene glycol	18
22.	Clarified sewage sludge	2000
23.	Printer ink	550-2200
24.	Varnish	140
25.	Fruit juice	55-75
26.	Honey	2000-10000
27.	Water	0.89
28.	Shampoo	3000
29.	Liquid glucose	4300-8600
30.	Sugar syrup	Up to 400

CAPACITY CONVERSION MULTIPLY BY						
Convert	Convert to					
from	m³/S	m³/min	m³/h	liter/sec	liter/min	liter/h
m³/s	1	60	3600	1000	60000	3600000
m³/min	0.0167	1	60	16.67	1000	60000
m³/h	0.000278	0.0167	1	0.278	16.67	1000
liter/sec	0.001	0.06	3.6	1	60	3600
liter/min	0.000167	0.001	0.06	0.0167	1	60
liter/h	2.7 10 ⁻⁷	0.0000017	0.001	0.00028	0.0167	1
US gpd	4.39 10 1	0.0000026	0.000158	0.000044	0.0026	0.158
US gpm	0.000063	0.00379	0.227	0.0630	3.785	227.1
cfm	0.00047	0.028	1.699	0.472	28.32	1698.99
Imp gpd	5.26 10 *	0.0000032	0.000189	0.0000526	0.00316	0.1895
Imp gpm	0.000076	0.0046	0.272	0.076	4.55	272.7

Dynamic Viscosity Units

Centipoise	Poise	Pound/foot-second	
ср	poise	lb(ft-s)	
1	0.01	0.000672	
100	1	0.067197	
1488.16	14.8816	1	

Kinematic Viscosity Units

Centistoke*	Stoke	Foot square/second	Meter square/second
cs	ST	FT2/S	m2/S
1	0.01	0.000011	0.000001
100	1	0.001076	0.0001
92903	929.03	1	0.092903
1000000	10000	10.76392	1

Head Conversion Chart

	Meters	Feet	Kg/cm2	PSI
Meters	1	3.28	0.1	0.007
Feet	0.30487	1	0.0304	2128
Kg/cm2	10	32.8	1	14.28
PSI	0.7	2.296	0.07	1

WHAT IS NPSH-NET POSITIVE SUCTION HEAD?

Net Positive Suction Head or NPSH for pumps can be defined as the difference between liquid pressure at pump suction and liquid vapour pressure, expressed in terms of height of liquid column Suction head is the tem used to describe liquid pressure at pump suction in terms of height of liquid column.

- **NPSHA** = **NPSH** Available (NPSHa) : The absolute pressure at the suction port of the pump
- **NPSHR** = **NPSH** Required **(NPSHR)**: The minimum pressure required at the suction port of the pump to keep system from cavitation.
- NSPHa should always be greater than NPSHr

• 1 bbl/d = 0.0828 LPM

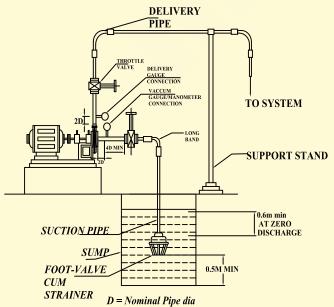
$\frac{N_1}{N_2} = \frac{Q_1}{Q_2}$	$BKW = \frac{m^3/hr \times Mtrs \times s.g}{367.2 \times pump \ eff}$ (Min power required at motor shaft)
$\left(\frac{N_1}{N_2}\right)^2 = \frac{H_1}{H_2}$	Pump out put = $\frac{LPM \times Mtrs}{6120}$ (In kw)
$\left(\frac{N_1}{N_2}\right)^3 = \frac{P_1}{P_2}$	(In kw) Pump input = Electric meter reading
N = RPM	(In kw)
Q = FLOW	Pump output
H = HEAD	$Pump eff = \frac{Pump output}{Pump input}$
P = POWER	63

www.malharpumps.com

TROUB	LE SHO	OTING	CHART

TROUBLE	CALICE	DEMEDY	TROUBLE	CAUSE	REMEDY
TROUBLE	CAUSE	REMEDY	IKOUBLE	CAUSE	KEWEDT
Motor dose not start.	No power supply. Motor protector is open due to Overheating. Capacitor Failure. Impeller struck.	Check power supply. Remove fan cover and check rotation of fan along with shaft. Allow the motor to cool and switch it on. Replace capacitor. Remove fan cover and	Quantity of water decreases even when pump is running satisfactorily.	Foot valve not functioning / strainer clogged. Suction lift is too high. Suction or delivery pipe blocked. Total head higher than the specified head. Check rpm of pump & motor	Clean or change the foot valve / strainer. Suction head should be at proper height. Clean the pipe. Reduce the total head.
Water dose not remain in suction pipe.	Non return valve not in position. Holes present in the suction pipe.	Keep the non return valve in position proper change suction flange in position. Change the suction pipe.	2. Pump over loaded. (fuse goes off)	Total head higher then specified. Liquid too dense. Head is very lower then specified.	Reduce the total head. Select suitable pump. Operate valve and maintain minimum head.
Pump doesn't deliver water.	•Priming not sufficient. •Air leak in suction pipe. •Blocked suction pipe or	Fill water till it flows continuously in air cock. Check pipe for leakages, use white lead or Teflon tape for joints. Clean pipe and foot valve. Lower the foot valve and pipe. Change or re-fit seal.	3. Mechanical seal leak.	•Running faces damaged. •Dry run.	•Lap the running faces or change seal (Take the help of proper mechanic.)
	chocked foot valve. •Too many bends in suction pipe. •Leaking seal. •Suction lift too high. •Casing is tilted.		4. Pump gets jammed.	•Kept idle for a long time.	•Remove fan cover and rotate the fan by hand Monoblock should be run for a few minutes at least once in two days.
	Air lock side leaking. Pump running in opposite direction.	Install pump within 8 meter from water level. • Correct the casing so that the delivery out let is vertical. • Tighten the air lock. if damaged replace it. • Replace it. • Change the electric connection. • Check rotation of fan with arrow mark			

TYPPICAL INSTALLATION OF CENTRIFUGAL PUMPS



IMPORTANTS POINTS WHILE INSTALLATION OF PUMP

- (1) Make rigid foundation or use antivibration pad, provide support to hanging pipes.
- (2) Use footvalve cum strainers in suction line.
- (3) Use one size higher pipe diameter in suction pipe.
- (4) Ensure leak free joints in suction line .
- (5) Fill pump with water while starting pump & check it's smooth running.
- (6) Check direction of rotation of pump as per marking arrow.
- (7) Use valve and pressure guage on delivery side. (Helpful in maintaining head in system)
- (8) Do not run pump dry.
- (9) When not in use, fill pump with some liquid.
- (10) Always keep essential spares in stock like seal, shaft, impeller, gasket.
- (11) Pump should be always opened by skilled worker.
- (12) Check actual head of system and run pump at head specify as per name plate only.
- (13) Maintain minimum head and maintain amp mention on motor name plate.



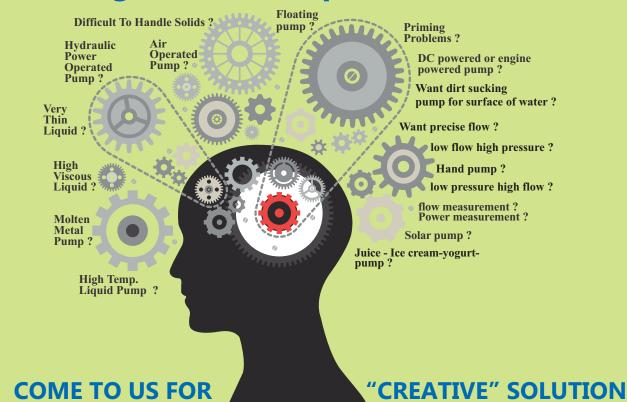
Industries & Applications we served

- Agriculture
- Air conditioning
- · Atomic energy
- Auto mobile plant
- · Beverages manufactures
- Boiler manufactures
- Chemical process plant and machinery manufacturers and suppliers
- Chillers plant
- · Color dyes and pigments / Paint industries
- Ceramic and Stone industries
- Construction
- · Cooling plant and AC plant
- Dairy product / Dairy machinery
- DM water plant
- Effluent treatment plant & equipment
- Electroplating / finishing plants
- · Fire fighting
- Food processing
- Foundry / Furnace
- Hydro test
- Sea water application & marine application
- Ice cream & Frozen desserts manufacturers
- · Irrigation systems and equipment
- Molding machinery / plastic machinery
- Mining industries
- Oil and petrochemicals plants
- Paper and cement industries
- R.O. / D.M.Water plants
- Slurry / Sludge, Hydrocarbons etc
- Textiles machinery
- Textiles process house
- Tiles & Marble factories
- Water treatment plant & Waste water
- Washing & booster application

Products

- Hand Pump
- Vertical Sump Pumps
- Chemical Pumps
- Sea Water Pump
- LPG Pump
- Solar Pump / DC Pump
- AODD Pumps
- Pulsation Dampener
- Flame Proof Pumps
- Floating Pump / Platoon
- Diaphragm Pumps
- Sealless Pumps
- Barrel Pumps
- Fuel Transfer System
- Turbine Pumps
- Horizontal Centrifugal Pumps
- Self Priming Pumps
- Sanitary Pumps
- Mud Pumps
- Polypropylene Pumps
- Back Pull Out Pumps
- Submersible Pumps
- · Vertical Inline Pumps
- Flame Proof Motors
- Coolant Pumps
- Custom Built Pumps
- Electromagnetic flow meters
- Ultrasonic Flow meters
- Vortex Flow meters
- Water meters
- · Vertical line shaft pump
- Hydro test pump
- Air driven pumps
- Hydraulic driven pumps
- Vane pumps
- FLP starters & panels
- Pump related instrumentations
- Root blowers

Thinking about "Pumps"? Which one?













































PHARMA

















Malaysia

Italy

Netherlands

••• Countries In Which We Are Exporting •••



- USA
- UK
- Kenya
- Tanzania
- Spain
- Belgium
- Mauritius
- Australia
- Nigeria
- Hong Kong
- France
- Germany
- · Bangladesh,
 - U.A.E
- Greece
- Singapore
- Poland
- Ethiopia
- Oman
- Kuwait
- Thailand
- Behrain
- Srilanka
- South Africa

CREATIVE ENGINEERS



1st F, Above Bhairavnath Post Office, Opp.Pragati Society,Nr. Meera Cross Road, Maninagar, Ahmedabad - 380028 Gujarat - INDIA



+91-79 - 2543 1453



+91-81401 79903



malharpump@gmail.com info@sspumpsindia.com (m) www.malharpumps.com

